OPEN ACCESS



Yellow Supergiants and Post-red Supergiant Evolution in the Large Magellanic Cloud

Roberta M. Humphreys¹⁽¹⁾, Terry J. Jones¹⁽¹⁾, and John C. Martin²⁽¹⁾

¹ Minnesota Institute for Astrophysics, University of Minnesota, Minneapolis, MN 55455, USA; roberta@umn.edu

University of Illinois, Springfield, IL, USA

Received 2023 April 20; revised 2023 June 6; accepted 2023 June 7; published 2023 July 6

Abstract

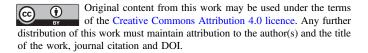
The empirical evidence for an upper-mass limit for the red supergiant (RSG) progenitors of the Type II-P SNe at about 18 MSun, raises questions about the fate of the most luminous, most massive RSGs. These stars may evolve back to warmer temperatures to end their lives as hotter stars or collapse directly to black holes. The yellow hypergiants, many with extensive circumstellar dust and high mass loss, are excellent candidates for post-RSG evolution. We have identified six high-luminosity yellow supergiants (YSGs) in the LMC with circumstellar dust, including two of the fast yellow pulsating supergiants (FYPS). We discuss their spectral energy distributions, mass lost, and mass-loss rates. Together with three additional FYPS, these nine stars are about 1/3 of the YSGs above $10^5 L_{\odot}$. We conclude that the high-luminosity YSGs with surface pulsations and circumstellar dust, distinct from other YSGs, are candidates for post-RSG evolution in the LMC.

Unified Astronomy Thesaurus concepts: Massive stars (732)

1. Introduction

Decades of observations of the most luminous stars in the Milky Way and nearby galaxies have revealed a complex population of evolved massive stars whose evolutionary histories and eventual fate depend not only their initial mass but rotation, possible binarity, etc., and most importantly mass loss and their mass-loss histories. The numerous surveys for supernovae have increased the variety of types of terminal events and other eruptive phenomena, such as the nonterminal giant eruptions like eta Carinae and the "supernova impostors," Luminous Blue Variables (LBVs), and high mass-loss episodes from the yellow and red hypergiants. Consequently, the diversity of possible progenitors have raised questions about the end-state of the different groups of evolved massive stars.

Red supergiants (RSGs) were long considered the end product of stellar evolution for stars $\approx 9-40 M_{\odot}$. Thus the majority of massive stars were expected to end their lives on the red side of the HR Diagram as Type II-P or Type II-L supernovae. But SN 1987A occurred on what was considered, at least at that time, the "wrong side of the HR Diagram" (Arnett et al. 1989). More recently, Smartt et al. (2009) and Smartt (2015) identified what is now known as the "red supergiant problem," the lack of Type II RSG progenitors above 18 M_{\odot} ; confirmed statistically in a recent independent survey by Rodriguez (2022). The more massive RSGs, 20- $40 M_{\odot}$ could possibly collapse directly to the black hole (Sukhbold et al. 2016, 2018) or evolve back to warmer temperatures before the terminal explosion. As post-RSGs, they would evolve back across the HR diagram, through the region of the yellow supergiants (YSGs), a relatively shortlived state, and thus a rather sparsely populated region of the HR Diagram. But how to tell them apart. Are they evolving from blue to red as expected or from red to blue in a more evolved state having been RSGs?



The red supergiant stage is a well-known enhanced massloss state (Mauron & Josselin 2011). Stellar structure models show that if the stars shed sufficient mass as RSGs they can evolve to warmer temperatures. The most luminous RSGs luminosities $\geq 10^5 L_{\odot}$ have mass-loss rates of 10^{-5} with more extreme stars like VY CMa and NML Cyg reaching $10^{-4} M_{\odot}$ yr⁻¹. On this second passage across the HR Diagram, these post-RSGs having shed additional mass, will be more subject to surface instabilites driven by their warmer temperatures and increased rotation, and thus be identified by their continued mass loss and circumstellar ejecta.

Very few post-red supergiants or candidates are known. In the Milky Way, the best example is IRC +10420 (Jones et al. 1993; Oudmaijer et al. 1996) with its complex circumstellar ejecta, high mass-loss rate, and history of episodic mass loss (Humphreys et al. 1997; Humphreys et al. 2002; Tiffany et al. 2010; Oudmaijer 1998; Shenoy et al. 2016). The "Fried Egg Nebula," a post-RSG candidate with extended nebulosity, was recently confirmed to have multiple outflows (Koumpia et al. 2020). The peculiar yellow hypergiant³ Var A in M33 (Humphreys et al. 2006) experienced a high mass-loss episode with an apparent transit to lower temperatures that lasted decades, and is an excellent example of a star in probable post-RSG evolution. These examples all have high luminosities, high mass loss, and spectra with strong emission lines due to mass loss and their stellar winds. Consequently, Humphreys et al. (2013) identified several warm hypergiants in M31 and M33 with dusty spectral energy distributions (SEDs) and emission-line spectra with strong wind lines. Adopting these criteria, Gordon et al. (2016) found that 30%-40% of the YSGs in these two galaxies are candidates for post-RSG evolution.

Using the Transiting Exoplanet Survey Satellite (TESS), Dorn-Wallenstein et al. (2020) recently identified a subset of A and F-type supergiants in the LMC with rapid surface pulsations. Pulsations are not expected in the YSGs on their first crossing of the HR Diagram, but after the onset of He burning as a red supergiant, their interior structure is altered

³ We use the term yellow or warm hypergiant for the most luminous YSGs near the upper luminosity boundary in the HR Diagram.

and the post-RSGs may pulsate. These fast yellow pulsating supergiants (FYPS) have luminosites above $10^5 L_{\odot}$ corresponding to stars with initial masses above 18–20 M_{\odot} . Dorn-Wallenstein et al. (2022) thus argue that the FYPS are consistent with post-red supergiant evolution.

As part of a larger study of the massive star populations in the LMC, Martin & Humphreys (2023), identified over 80 yellow supergiants with spectral types and multiwavelength photometry. Here we describe the YSG survey and report on six post-red supergiant candidates. In the next section we describe the star selection. The post-RSG candidates, their SEDs, the DUSTY model for their circumstellar dust, and mass-loss rates are discussed in Section 3. The properties of these stars and their positions on the HR Diagram are summarized in the last section.

2. Star Selection

Due to the high foreground contamination in the temperature range of the yellow supergiants (4500–8000 K), we have limited our selection of LMC YSGs to those with spectral classification types from F0 to the early K-type. The warmer A-type supergiants and the red supergiants, spectral types K5 and later, are not included in this study.

Many of our member stars were selected from the early surveys of the hot and luminous stars in the Magellanic Clouds including photographic spectral classification and photoelectric photometry: Feast et al. (1960), Ardeberg et al. (1972), Brunet et al. (1973), Stock et al. (1976), and the compilation by Rousseau et al. (1978), plus occasional single stars from other early surveys, such as Westerlund (1960), Mendoza & Gomez (1973), and Sanduleak & Philip (1977). Since then, Massey & Olsen (2003) and Neugent et al. (2012) have used CCD imaging and radial velocities to select probable yellow and red supergiant members. Additional stars with spectral types were added from their lists and two more recent searches for members (Gonzalez-Fernandez et al. 2015; Davies et al. 2018). All of the candidate member stars were checked against the Gaia DR3 Catalog. Only one star was removed with a parallax and proper motion inconsistent with LMC membership.

This yielded a list of 84 YSGs with spectral types and visible and near-infrared photometry. We derived their visual interstellar extinction (A_{ν}) from their colors and spectral types; their visual luminosities at our adopted distance modulus of 18.5 mag for the LMC, and the corresponding bolometric luminosities. We determine the bolometric luminosity from the K-band photometry following the description in Neugent et al. (2012). Their luminosities, however, depended on an adopted mean constant color excess for the LMC of 0.13 mag. We find a larger mean E(B - V) of 0.22 for the YSGs. Consequently, we used the color excess for each individual star to derive the K-band extinction and the adopted temperature from the spectral type for the K-band bolometric correction. The resulting luminosities average 0.14 higher in Log L/L_{\odot} than those in Neugent et al. (2012) and Dorn-Wallenstein et al. (2022).

3. Circumstellar Dust, Mass Loss, and the Post-red Supergiant Candidates

The Galactic post-RSG candidates like IRC +10420 are distinguished by their high luminosities and high mass loss with significant excess radiation longwards of 2 μ m due to

circumstellar dust. Their spectra have strong emission lines of Hydrogen, Ca II triplet and [Ca II] with P Cygni profiles from their stellar winds. We used these criteria to identify post-RSGs in M31 and M33 (Gordon et al. 2016).

The spectroscopic criteria, however, are a problem for most of the YSGs in the LMC. The majority were identified in photographic surveys in the 1970's. The spectra were obtained in the photographic blue spectral region and do not include the longer wavelengths with the strong emission lines including $H\alpha$. We searched the published papers for notes on the spectra and comments on emission lines. A few stars were found with Hydrogen emission, mostly due to nebulosity. For example, our survey of the literature for F-type supergiants in the LMC surrepticiously picked up two known LBVs in their optically thick wind, high-mass-loss state, and of course with emission lines. They are not included here, but will be discussed in a later paper. A few stars with Hydogen emission are described briefly in the subsection below. Consequently, in this paper we rely on the presence of circumstellar dust at the long wavelengths in the their SEDs to identify candidates.

With the numerous mid-infrared surveys including the Spitzer IRAC SAGE survey (Meixner et al. 2006), WISE (Wright et al. 2010), and Akari (Ishihara et al. 2010), we can easily search their online databases for excess infrared radiation in the YSGs. All 84 YSGs were checked for excess radiation in the 5–24 μ m region. Six stars were identified with circumstellar dust in their SEDs including two FYPS pulsators (Dorn-Wallenstein et al. 2022). It is not known if the four other stars are FYPS pulsators. They do not have TESS data at the two-minute cadence used in the Dorn-Wallenstein et al. (2022) study. The published photometry for these stars and the five FYPS F-type supergiants is⁴ summarized in Tables 1.

We note that three of the four high-luminosity F-type supergiants classified by Keenan & McNeil (1989) as luminosity class 0 have circumstellar dust, and two are known pulsators. Excess mid-infrared radiation in these three stars was also reported by Kourniotis et al. (2022). The fourth star, HD 271182 (F8 0) has no circumstellar excess nor is it a known FYPS pulsator.

The SEDs for the six YSGs with circumstellar dust are shown in Figure 1. Although the YSGs or F-type supergiants are the focus of this work, we examined the infrared fluxes for the high-luminosity A-type supergiants and FYPS in Dorn-Wallenstein et al. (2022) for CS dust and found only one marginal case, HD 269661 (A0 Ia0e), which is also an emission-line star. Two of the less luminous pulsators (log $L/L_{\odot} < 5.0$) show evidence for weak circumstellar dust, and none of the nonpulsators have a long wavelength excess due to dust.

The SEDs show the visual (UBV) and near-infrared (JHK) fluxes corrected for interstellar exinction and the mid-infrared photometry from the Spitzer, Akari, and WISE surveys. A Planck curve, corresponding to the star's temperature based on its spectral type fit through the *JHK* points and the fit from the radiative transfer code Dusty (Ivezic & Elitzur 1997) are shown. We use Dusty to estimate the mass-loss rate and the density distribution of the dust and gas. The input includes the optical parameters of the grains: their chemistry, size, and the dust condensation temperature, which determines the

 $[\]frac{1}{4}$ HD 269651 is listed as F0 I in Dorn-Wallenstein et al. (2022), but the description of its spectrum and published photometry supports the A2 Ia0 type (Ardeberg et al. 1972).

						Visual and	l Near-infrared	Photometry						
Star	Sp T	ype	V	B-V	U-B		R	Ι	J		Н	Κ	Com	ment
HD 268687	F6 Ia		10.65	0.47	0.21		10.62 ^b	10.50 ^b	9.6	9	9.45	9.36	FYPS, no	CS excess
HD 268757	G8 0		10.09	1.55	1.29		9.21 ^a	8.52 ^a	8.0	2	7.64	7.45	R59, C	S excess
HD 269154	F6 Ia		10.50	0.50	-0.06				9.5	6	9.34	9.19	CS e	xcess
CD-69 310	F2 I		10.70	0.26	0.17				9.9	8	9.84	9.78	FYPS, sm	all excess?
Sk -69 148	K0 I		10.93	1.61			10.23 ^b		8.9	97 8.67 8		8.38	CS excess	
HD 269723	G4 0		9.91	1.15	0.60				8.2	3	7.88	7.69	FYPS, R117, CS ex	
HD 269840	F3 Ia		10.32	0.42	0.21			9.76 ^b	9.3	1	9.11	8.99	FYPS no	CS excess
MG73 59	K0 I		10.68	1.52			9.87 ^b		8.4	8	8.04	7.81	CS e	xcess
HD 269953	G0 O		9.93	0.87	0.62				8.59		8.33	8.02	FYPS, R150, CS excess	
					Ν	Aultiwaveler	ngth Mid-infrar	ed Photometry	7					
Star	3.6µm ^e	4.5µm ^e	5.8µm [°]	8µm [°]	$24 \mu m^d$	3.4µm ^e	4.6µm ^e	$12 \mu m^e$	$22\mu m^{e}$	$7.1 \mu m^{f}$	$10.5 \mu m^{f}$	$15.6 \mu m^{f}$	$18.4 \mu m^{f}$	22.9µm ^f
HD 268687	9.30	9.17	9.09	8.99	8.43	9.22	9.15	8.96	9.05					
HD 268757	7.20	7.55	7.25	7.29	5.45	7.07	7.09	6.80	5.39					
HD 269154	9.00	8.88	8.83	8.81	7.92	8.94	8.86	8.65	7.36	8.84	3.67	1.30		0.99
CD-69 310	9.63	9.57	9.55	9.54	9.56	9.66	9.63	9.45	7.78	4.59	1.91	0.52		0.21
Sk -69 148	8.20	7.90	7.70	7.43	5.98	8.13	7.89	7.04	6.03	30.9	20.7	7.97		4.40
HD 269723	7.45	7.32	7.25	7.24		7.34	7.27	6.21	1.58					

8.78

7.31

6.64

8.58

5.54

4.06

8.33

3.77

1.21

18.4

58.5

161

3.70

69.7

318

32.9

156

 Table 1

 Visual and Near-to-mid-Infrared Photometry

HD 269840

HD 269953

MG73 59

 $\boldsymbol{\omega}$

^a R, I Johnson.

^b R, I Cousins-Kron.

^c Spitzer/IRAC.

^d Spitzer/MIPS.

e WISE.

^f Akari in units of 10^{-15} Watts m⁻².

8.85

7.61

7.28

8.78

7.62

6.70

8.76

7.21

6.22

8.72

6.61

5.16

8.16

3.79

1.95

8.84

7.38

7.27

...

29.7

169

...

...

218

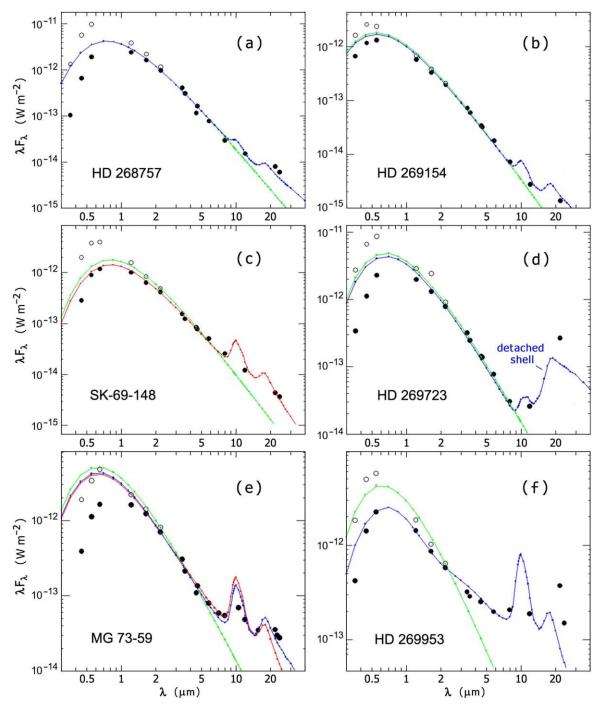


Figure 1. The SEDs for the six YSGs with circumstellar excesses. The observed fluxes are shown as filled circles. The extinction corrected fluxes for the visual and near-infrared are open circles. The Planck curve fits are shown in green and the Dusty models in blue and red. Two possible fits are shown for MG 73–59; red for a constant mass-loss rate (n = 2) and blue for n = 1.5. The detached shell model for HD 269723 is marked. The derived parameters for the Dusty models are in Table 2.

condensation radius, r_1 . We use the "cool" circumstellar silicates (Ossenkopf et al. 1992), and assume that they follow the MRN size distribution, $n(a) \propto a^{-3.5} da$ (Mathis et al. 1977) with amin = 0.005 μ m and amax = 0.5 μ m. We ran a series of models with the adopted stellar temperatures and a fixed shell extent, 1000 r_1 .

Dust condensation temperatures for silicate-rich dust shells range from 700–1000 K. For this study we adopt 1000 K for the dust condensation temperature of the inner shell, $T_{\rm in}$, (Suh 2002), and vary the optical depth τ_{ν} of the circumstellar dust from 0.1 to 1.0. In DUSTY the density distribution function is modeled as a power law, $\rho(r) \propto r^{-n}$, with n = 2 for a constant mass-loss rate. A lower index indicates a higher massloss rate in the past and a decline over time. In our models, we allow the density distribution to vary and find that a lower index was required for some of the YSGs for the best fit to their long wavelength fluxes. Since we are interested in estimates of the dust shell optical depth and mass-loss rates, the DUSTY model fits are based on the flux longward of 2 μ m. The model results clearly departed from the 2–10 μ m data when the optical depth was changed by more than $\pm 20\%$ and the power law index was changed by ± 0.1 . Most of the stars are fit with a

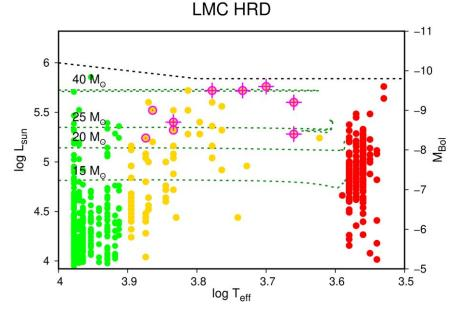


Figure 2. The upper HR Diagram for the evolved warm and cool supergiants, Log T_{eff} 4.0–3.5. The A-type supergiants are shown in green, the YSGs in yellow, and the RSGs in red. The FYPS stars from Dorn-Wallenstein et al. (2022) and the four additional yellow supergiants with circumstellar dust are plotted with open circles; the six stars with circumstellar dust are highlighted with a cross. The dashed line at the top is the Humphreys–Davidson (Humphreys & Davidson 1994) limit from a previous work. The evolutionary tracks are from Eggenberger et al. (2021).

 Table 2

 Parameters for LMC YSGs with Circumstellar Dust

Star	Sp Type/ $T_{\rm eff}$ K	$\log L/L_{\odot}$	r^{-n}	$ au_{v}$	r_1 (AU)	$M_{\odot}~{ m yr}^{-1}$
HD 268757	G8 0/5000	5.7	1.3	0.01	130	6.6×10^{-6}
HD 269154	F6 Ia/6800	5.4	1.3	0.006	114	4.6×10^{-6}
Sk -69 148	K0 I/4600	5.6	2	0.1	110	2.5×10^{-6}
HD 269723	G4 0/5600	5.7	2	0.1	8000 ^a	6.1×10^{-5}
MG73 59	K0 I/4600	5.6	2	0.1	134	3.1×10^{-6}
//	"	//	1.5	0.05	132	6.4×10^{-6}
HD 269953	G0 0/6000	5.7	2	0.7	168	3.6×10^{-5}

Note.

^a Detached shell presumably from a prior RSG stage. Assuming it is from a high-mass-loss state as a RSG, we used 25 km s⁻¹ for the expansion velocity. See text.

constant mass-loss rate (n = 2). The best-fit model was then selected by-eye. MG73 59 is an example where two different distributions give nearly equally good fits to the 10 and 20 μ m emission peaks.

The parameters for the best DUSTY models are summarized in Table 2. The dust mass-loss rate was derived using the familiar equation $\dot{M}(t) = 4\pi r^2 \rho(r) v_{exp}$ for a constant mass-loss rate, n = 2. For a nonconstant rate we used the equation derived in the Appendix in Humphreys et al. (2020). Both formulations require the expansion or outflow velocity. Since we lack spectra showing the emission-line profiles for these YSGs, we rely on measurements of other yellow hypergiants. IRC +10420 has an outflow velocity of about 75 km s⁻¹ from the split emission-line profiles and the post-RSG candidates in M31 and M33 have outflow velocities of 100–200 km s⁻¹. Most of these stars have earlier spectral types and warmer temperatures than many of our LMC candidates. We therefore adopt 100 km s⁻¹ for the earlier types and 75 km s⁻¹ for the cooler YSGs, G8 to K0. For the total mass-loss rate in Table 2, we adopted a gas to dust ratio of 200 for the LMC (Decin et al. 2006; Mauron & Josselin 2011).

We chose to fit HD 269723 with a detached shell. Note that its SED shows no signature of thermal dust emission above the reddened photosphere from the near-IR out to about 8 μ m, but beyond 10 μ m there is a clear excess in the WISE 12 and 22 μ m bands. If HD 269723 has an older, now detached, shell it developed in a previous epoch of mass loss, we can fit the SED fairly well using a shell with an inner temperature of 150K and a modest optical depth of tau = 0.1 at 0.55 μ m. Given the relatively large WISE beam, the long wavelength excess could be due to contamination from warm dust associated with an H II region that may be contributing to the total flux in the beam. We note that 150 K is relatively warm for H II region dust, and the lack of PAH emission at 8 μ m, typically seen in the SED of H II regions, suggests the SED is not contaminated by another source in the beam.

The mass-loss rates range from 3×10^{-6} - $6 \times 10^{-5} M_{\odot}$ yr⁻¹, comparable to the rates for the YSGs in M31 and M33. The highest rate is for the detached shell model for HD 269723 with an inner shell radius of 8000 au. If we assume that this dusty shell is a remnant from a high mass-loss state as a RSG, with an outflow velocity of ≈ 25 km s⁻¹ for a RSG, then it corresponds to a cessation of mass loss about 1500 yr ago, consistent with

the timescale for a 40 M_{\odot} star that has just left the RSG stage on a transit to warmer temperatures (Eggenberger et al. 2021). We can estimate the dust mass⁵ in the shell with our assumed grain properties and adopting the peak flux at 22 μ m with a grain temperature of 150 K. The total mass, gas + dust, is $10^{-2} M_{\odot}$. We consider this a lower limit since we do not know how much colder dust there may be emitting beyond 20 μ m. HD 269723's mass-loss rate and mass lost are comparable to those measured in the most luminous RSGs (Gordon et al. 2016; Humphreys et al. 2020) and the mass shed in episodic events (Humphreys & Jones 2022).

3.1. Emission-line Stars

The presence of strong emission lines with P Cygni profiles are indicators of stellar winds, and possible recent enhanced mass-loss episodes similar to the yellow hypergiant IRC+10420. As mentioned earlier, the identification of emission in the LMC YSGs is limited by the lack of appropriate spectra. We find only a few with emission lines based on published notes. For example LHa 120-S159 (F2 I) has weak Hydrogen emission most likely due to nebulosity (Henize 1956), but emission present in the H α absorption lines in Echelle spectra of HD 271182 and HD 269953 (Kourniotis et al. 2022) is attributed to atmospheric activity.

Sk -69 147, classified as F5 Ia (ARDB 246) by Ardeberg et al. (1972) and F5 I by Sanduleak (1970), is identified on SIMBAD with MWC 112, which is sometimes listed as an LBV or LBV candidate. MWC 112 is described as Beq with P Cyg type emission in the MWC Catalog (Merrill & Burmell 1933). Ardeberg et al. (1972) often give notes about the spectra including emission lines, but there is no mention of emission for Sk -69 147. Thus this star appears to be a normal F supergiant. van Genderen & Sterken (1996), however, identify MWC 112 with HD 269582 = MWC 112 = HV 5495 = Sk -69 142a, a WR star, WN10h (Crowther & Smith 1997), and Sanduleak (1970) lists -69 142a as a Be star. Obviously the WR star is the better candidate for MWC 112. We suggest that the YSG Sk -69 147 is not MWC 112.

The A-type FYPS, HD 269661 (A0Ia0e) has Hydrogen emission and suspected He I emission (Ardeberg et al. 1972). Its SED also shows a small excess due to dust. A second FYPS HD 269781 also has Hydrogen emission but no circumstellar dust. In addition to being pulsators, both stars may have winds and enhanced mass loss due to their post-RSG state.

4. Comments on the Evolutionary State

The nine stars in Table 1 are shown on an HR Diagram for evolved supergiants in the LMC in Figure 2. Their high lumnosity has already been noted. These stars are all above the 20 M_{\odot} track at about 10⁵ L_{\odot} and the nominal upper-mass limit to the progenitors of the Type IIP supernovae. These stars are about 1/3 of the YSGs above 10⁵ L_{\odot} , similar to the fraction of post-RSG candidates we found in M31 and M33 (Gordon et al. 2016).

The fate of RSGs with initial masses above 20 M_{\odot} is debated. For example, in a recent paper Pedersen & Bell (2023) argued that the FYPS were the result of contamination in the

 $\frac{5}{5}$ The dust mass is given by

$$M_{\rm dust} = rac{4D^2
ho \lambda F_{\lambda}}{3(\lambda Q_{\lambda}/a)B_{\lambda}(T)}.$$

. - 2 . -

TESS data, but Dorn-Wallenstein et al. (2022) identified likely contaminated stars and removed them from their sample. Six of the nine stars have circumstellar dust, which distinguishes them from the other YSGs. The two FYPS with dusty ejecta have the largest circumstellar excesses and highest mass-loss rates including the star with the detached shell from a prior RSG stage. We conclude that with their dusty ejecta and continued mass loss, these yellow hypergiants are candidates for post-RSG evolution among the yellow and red supergiants in the LMC.

ORCID iDs

Roberta M. Humphreys https://orcid.org/0000-0003-1720-9807

Terry J. Jones https://orcid.org/0000-0002-8716-6980 John C. Martin https://orcid.org/0000-0002-0245-508X

References

- Ardeberg, A., Brunet, J.-P., Maurice, E., & Prevot, L. 1972, A&AS, 6, 249 Arnett, W. D., Bahcall, J. N., Kirshner, R. P., & Woosley, S. E. 1989,
- ARA&A, 27, 629 Brunet, J.-P., Prevot, L., Maurice, E., & Muratorio, G. 1973, A&AS, 9, 447
- Crowther, P. A., & Smith, L. J. 1997, A&A, 320, 500
- Davies, B., Crowther, P., & Beasor, E. 2018, MNRAS, 478, 3138
- Decin, L., Hony, S., de Koter, A., et al. 2006, A&A, 456, 549
- Dorn-Wallenstein, T. Z., Levesque, E. M., Davenport, J. R. A., et al. 2020, ApJ, 902, 24
- Dorn-Wallenstein, T. Z., Levesque, E. M., Neugent, K. F., et al. 2022, ApJ, 940, 27
- Eggenberger, P., Ekström, S., Georgy, C., et al. 2021, A&A, 652A, 137E
- Feast, M. W., Thackeray, A. D., & Wesselink, A. J. 1960, MNRAS, 121, 337
- Gonzalez-Fernandez, C., Dorda, R., Negueruela, I., & Marco, A. 2015, A&A, 578, A3
- Gordon, M. S., Humphreys, R. M., & Jones, T. J. 2016, AJ, 825, 50
- Henize, K. G. 1956, ApJS, 2, 315
- Humphreys, R. M., & Davidson, K. 1994, PASP, 106, 1025
- Humphreys, R. M., Davidson, K., Grammer, S., et al. 2013, ApJ, 773, 46
- Humphreys, R. M., Davidson, K., & Smith, L. J. 2002, AJ, 124, 1026
- Humphreys, R. M., Helmel, G., Jones, T. J., & Gordon, M. S. 2020, AJ, 160, 145
- Humphreys, R. M., & Jones, T. J. 2022, AJ, 163, 103
- Humphreys, R. M., Jones, T. J., Polomski, E., et al. 2006, AJ, 131, 2105
- Humphreys, R. M., Smith, N., Davidson, K., et al. 1997, AJ, 114, 2778
- Ishihara, D., Onaka, T., Kataza, H., et al. 2010, A&A, 514, A1
- Ivezic, Z., & Elitzur, M. 1997, MNRAS, 287, 799
- Jones, T. J., Humphreys, R. M., Gehrz, R. D., et al. 1993, ApJ, 411, 323
- Keenan, P. C., & McNeil, R. C. 1989, ApJS, 71, 245
- Koumpia, E., Oudmaijer, R. D., Graham, V., et al. 2020, A&A, 635, A183
- Kourniotis, M., Kraus, M., Maryeva, O., Borges Fernandes, M., & Maravelias, G. 2022, MNRAS, 511, 4360
- Martin, J. C., & Humphreys, R. M. 2023, AAS241, 401-35
- Massey, P., & Olsen, K. A. G. 2003, AJ, 126, 2867
- Mathis, J. S., Rumpl, W., & Nordsieck, K. H. 1977, ApJ, 217, 425
- Mauron, N., & Josselin, E. 2011, A&A, 526, A156
- Meixner, M., Gordon, K. D., Indebetouw, R., et al. 2006, AJ, 132, 2268
- Mendoza, E. E., & Gomez, T. 1973, PASP, 85, 439
- Merrill, P. W., & Burmell, C. G. 1933, ApJ, 78, 87
- Neugent, K. F., Massey, P., Skiff, B., & Maynet, G. 2012, ApJ, 749, 177
- Ossenkopf, V., Henning, T., & Mathis, J. S. 1992, A&A, 261, 567
- Oudmaijer, R. D. 1998, A&AS, 129, 541
- Oudmaijer, R. D., Groenewegen, M. A. T., Matthews, H. E., Blommaert, J. A. D. L., & Sahu, K. C. 1996, MNRAS, 280, 1062
- Pedersen, M. G., & Bell, K. J. 2023, AJ, 165, 239
- Rodriguez, O. 2022, MNRAS, 515, 897
- Rousseau, J., Martin, N., Prevot, L., et al. 1978, A&AS, 31, 243
- Sanduleak, N. 1970, Contr. Cerro Tololo Obs., 89, 1
- Sanduleak, N., & Philip, A. G. D. 1977, Publ. Warner & Swasey Obs., 2, 105
- Shenoy, D., Humphreys, R. M., Jones, T. J., et al. 2016, AJ, 151, 51
- Smartt, S. J. 2015, PASA, 32, 16
- Smartt, S. J., Eldridge, J. J., Crockett, R. M., & Maund, J. r. 2009, MNRAS, 395, 1409

- Suh, K.-W. 2002, MNRAS, 332, 513
- Sukhbold, T., Ertl, T., Woosley, S. E., Brown, J. M., & Janka, H.-T. 2016, ApJ, 821, 38
- Sukhbold, T., Woosley, S. E., & Heger, A. 2018, ApJ, 860, 93

- Tiffany, C., Humphreys, R. M., Jones, T. J., & Davidson, K. 2010, AJ, 140, 339
- van Genderen, A. M., & Sterken, C. 1996, A&A, 308, 763 Westerlund, B. 1960, Uppsala Astron. Obs. Ann., 4, 7
- Wright, E. L., Eisenhardt, P. R. M., Mainzer, A. K., et al. 2010, AJ, 140, 1868