

European Journal of Nutrition & Food Safety

Volume 16, Issue 11, Page 240-251, 2024; Article no.EJNFS.127140 ISSN: 2347-5641

Impact of Different Organic Substrates on the Productivity and Nutritional Composition of Black Soldier Fly Larvae (*Hermetia illucens*)

Atchamou Jean Baptiste O. ^{a,b}, Tonoukouen Rodrigue ^b, Kpogue Diane N.S. ^{a,b*}, Ogoudele Marius ^b, Djissou Arnauld ^{a,c}, Aboh B. André ^d, Sohou Zacharie ^{a,e}, Ndong Diegane ^f, Fall Jean ^g and Mensah G. Apollinaire ^h

^a Hydrobiology and Wetlands Research Laboratory, Zoology Department, Faculty of Science and Technology, University of Abomey - Calavi, B.P. 526 Cotonou, Bénin.

^b Unité de Recherches en Aquaculture et en Gestion des Pêcheries, Ecole d'Aquaculture, Université Nationale d'Agriculture, BP 43 Kétou, Bénin.

^c Département de Pêche et Aquaculture, Institut Supérieur des Sciences et de Médecine Vétérinaire de Dalaba (ISSMV), Guinée.

^d Unité de Recherches Zootechniques et Système d'élevage, Ecole de Gestion et d'Exploitation des Systèmes d'Elevage, Université Nationale d'Agriculture, BP 43 Kétou, Bénin.

^e Institut de Recherches Halieutiques et Océanologiques du Bénin, 03 BP 1665 Cotonou, Bénin. ^f Direction des Ressources Animales et Halieutiques, Département de l'Agriculture, des Ressources en Eau et de l'Environnement, Commission de l'UEMOA, 380 Av. Pr. Joseph KI-ZERBO, 01 BP 543 Ouagadougou 01, Burkina Faso.

^g Institut Universitaire de Pêche et d'Aquaculture, UCADII Bâtiment Pédagogique, Rez de Chaussée, BP 5005 Dakar, Sénégal.

^h Laboratoire des Recherches Zootechnique, Vétérinaire et Halieutique, Centre de Recherches Agricoles d'Agonkanmey, Institut National des Recherches Agricoles du Bénin, 01 BP 884 Recette Principale, Cotonou, Bénin.

Authors' contributions

This work was carried out in collaboration among all authors. 'All authors read and approved the final manuscript.

Article Information

DOI: https://doi.org/10.9734/ejnfs/2024/v16i111589

*Corresponding author: Email: senami_diane@yahoo.fr;

Cite as: O., Atchamou Jean Baptiste, Tonoukouen Rodrigue, Kpogue Diane N.S., Ogoudele Marius, Djissou Arnauld, Aboh B. André, Sohou Zacharie, Ndong Diegane, Fall Jean, and Mensah G. Apollinaire. 2024. "Impact of Different Organic Substrates on the Productivity and Nutritional Composition of Black Soldier Fly Larvae (Hermetia Illucens)". European Journal of Nutrition & Food Safety 16 (11):240-51. https://doi.org/10.9734/ejnfs/2024/v16i111589.

Atchamou et al.; Eur. J. Nutr. Food. Saf., vol. 16, no. 11, pp. 240-251, 2024; Article no.EJNFS.127140

Open Peer Review History: This journal follows the Advanced Open Peer Review policy. Identity of the Reviewers, Editor(s) and additional Reviewers, peer review comments, different versions of the manuscript, comments of the editors, etc are available here: https://www.sdiarticle5.com/review-history/127140

Original Research Article

Received: 18/09/2024 Accepted: 20/11/2024 Published: 27/11/2024

ABSTRACT

Black soldier fly larvae can clean up the environment by transforming low-value organic waste into high-nutrient proteins, which can be used in livestock farming, including aquaculture. The objective of the study was to assess the effect of the composition of various organic substrates on the productivity and nutritional quality of black soldier fly (BSF) larvae. Four treatments (T1, T2, T3, T4) are based on organic materials (brewer's grains, palm kernel cake, soybean okara, (Moringa oleifera) leaves, marine fish and poultry viscera) in defined proportions. The chemical analyses carried out on the substrates are: pH, moisture, total nitrogen, assimilable phosphorus, potassium, dry matter, ash and those on the BSF larvae concern: protein, fat, dry matter and ash. The experimental set-up used is a completely randomized block of 12 tanks arranged in triplicate. The loading density was 5750 larvae per kg of substrate. The experiment lasted 14 days. No significant difference was obtained between the pH values (p>0.05) of treatments T1, T3 and T4. The highest results for moisture, total nitrogen, and assimilable phosphorus were obtained in treatments T3 (marine fish viscera) and T4 (poultry viscera) (p<0.05). Also, the best (final weight, weight gain per larva and survival rate) and nutritional qualities (proteins and lipids) were recorded in BSF produced from treatments T3 and T4 (p<0.05). We can therefore conclude that the quality of the production substrate influences the productivity and quality of the BSF produced. Such a substrate, rich in chemical and nutritive elements, improves the productivity and quality of the BSF.

Keywords: Slawghterhouse waste; organic substrates; black soldier fly larvae; productivity and quality; sustainable raising.

1. INTRODUCTION

One of the challenges that the development of fish farming faces is fish food. Fish food represents the highest proportion of the total cost of fish farming production. It represents 78% of the cost of tilapia (*Oreochromis niloticus*) production in ponds, 35% for tilapia production in ponds and 62% of total (*Clarias gariepinus*) production costs (Mongbo et al., 2014). Consequently, good food management is a determining factor, to a very large extent, in the viability and profitability of fish farming businesses.

However, most of the ingredients used to formulate protein foods for fish farming, such as fishmeal and soya meals, are primarily intended for human consumption (Dzepe, 2021). It is therefore becoming imperative to find new sources of non-conventional proteins that are ecologically sustainable and locally

accessible to meet the future needs of the animal industry. The black soldier fly (BSF) has proved its worth and can be used for this purpose (Dzepe, 2021). Several studies carried out on this species report nutritional properties comparable to fishmeal and soybean meal traditionally used in farm animal rations (Aniebo et al., 2008, Kenis et al., 2014, Dortmans et al., 2017). The BSF (Hermetia illucens) are highly prolific and can easily be raised locally. It is often raised on substrates consisting of agricultural coproducts or residues from agri-food processing (Parra et al., 2015, Paul et al., 2015). Various substrates are used to produce BSF larvae, but the productivity varies despite the production conditions (Tambeayuket al., 2023, Sankara et al., 2023). Showed that Hermetia illucens larvae performances varied with the substrate used. Consequently, the raising of Hermetia illucens requires the knowledge of the quality of the raw materials available to make up its living substrate.

The composition of BSF larvae such as fatty acid profile can be influenced by the type of food waste or organic matter. The concentration of C16:1 was the highest in the tofu by-product treatment. The BSF larvae produced by tofu byproducts show benefits for larval growth and nutrient accumulation (Hosseindoust et al., 2023). Its content of oleic acid and-linolenic acid was higher compared with other treatments. According to (Gougbedjiet, 2022), substrate composition influences the nutritional value of larval BSF. Diversity of the BSF larvae substrate production has been identified by (Gougbedji et al.. 2020). Agriculture through products/ingredients with a very good profile in essential amino acids and polyunsaturated fatty acids (Diissou et al., 2016, Kpoque et al., 2022, Segnon et al., 2024) were identified and incorporated into larval BSF production substrates in the present experiment.

The present study aimed to assess the effect of the quality of various organic substrates on the productivity and nutritional quality of BSF larvae.

2. MATERIALS AND METHODS

2.1 Study Area and Origin of the Pupae

The experiment was carried out at the Center Pilote of Production Agriculture (CePiPa) in the village of Ko-Anagodo, district of Tchaada in the township of Ifangni. Six kg of BSF fly pupae were used.

2.2 Experimental Design

The experimental setup used was a completely randomized block design. Six raw materials were used to make up the production substrate, namely brewer's grains, palm kernel cake, soya okara, *Moringa oleifera* leaves, marine fish and poultry viscera all used in their fresh state.

2.3 Conduct of the Experiment

Black soldier fly larvae were sown at a density of 5750 larvae/kg of substrates. Four treatments (T1, T2, T3 and T4) were tested in 12 tanks of 25 liters randomly distributed. 3 repetitions for each treatment were used. The growth substrates used for the test were made up of available raw materials. Each tank contained 4 kg of substrate which composition of substrates per treatment is presented in Table 1.

2.4 Rearing protocole of BSF Larvae

According to FIBL fact sheet 1727, rearing BSF involves countless small steps that are necessary to obtain a reliable supply of young larvae throughout the year. These include: fly hatching, copulation, egg laying, egg incubation and rearing of freshly hatched larvae, all of which are crucial to the success of rearing. If any of these stages fails, e.g. due to a lack of light for the adult flies or night-time temperatures that are too cool for the eggs, the whole *Hermetia illucens* rearing operation may fail.

The method described by Booth & Sheppard (1984) and Sripontan et al. (2017) with slight modifications. Egg clusters (5g) were transferred to plastic tubs ($50 \times 25 \times 12$ cm), fourth day after hatching 23811 BSF larvae are introduced into the 4000g substrate. The diet was hydrated to approximately $50 \pm 2\%$ humidity by weight and confirmed using a humidity sensor with two 12 cm long probes (HydroSenseTM CS). The culture was monitored daily for larval development. After day 14, larvae and substrates were collected for chemical analysis.

Ingredients (%)	Substrate T ₁	Substrate T ₂	Substrate T ₃	Substrate T₄	Source
Soya Okara	50	40	30	30	Soya cheese processor
Palm kernel cake	25	25	25	25	Animal feed mill
Brewing grains	25	25	25	25	Animal feed mill
Poultry viscera	0	0	0	20	Poultry slaughterhouse
Marine fish viscera	0	0	20	0	Fishing port
<i>Moringa oleifera</i> leaves	0	10	0	0	Farm or home
Total	100	100	100	100	

 Table 1. Composition of experimental substrates

Conditions in the rearing room rearing room were maintained at $28 \pm 1^{\circ}$ C, $70 \pm 2^{\circ}$ relative humidity (RH) and a photoperiod L12:D12.

The physicochemical quality (temperature, pH, humidity) of the substrate was assessed twice a day. Measurements were taken twice a day in each tank during the 14 days of experimentation. Black soldier fly larvae were counted manually using a 2-millimeter mesh sieve to determine the initial and final average weights with electronic balance of precision of 0.1g. The weights of BSF larvae were measured at the beginning of the trial and at the end.

2.5 Zootechnical Parameters Studied

At the end of this experiment, several zootechnical parameters were calculated to estimate the growth and productivity of black soldier fly larvae.

✓ Initial Average Weight (IAW)

IAW (g) = IB/IN where IB is the Initial Biomass (g), and IN is the Initial Number.

✓ Final Average Weight (FAW)

FAW (g) = FB/FN where FB is the Final Biomass (g), and FN is the Final Number.

✓ Weight Gain (WG)

WG (g) = FAW - IAW where IAW is the Initial Average Weight (g), FAW is the Final Average Weight (g)

✓ Efficiency Conversion food Ingest (ECI)

ECI (%) = FB / ISM x 100 where FB is Final Biomass (g) and ISM is the Initial Substrate Mass.

✓ Substrate Degradation Rate (SDR)

SDR (%) = (ISM - RSM) / ISM x 100 where ISM is the Initial Substrate Mass and RSM is the Remaining Substrate Mass.

✓ Daily Average Gain (DAG)

DAG (g/d) = (FB - IB) / D where IB is the Initial Biomass (g), FB is the Final Biomass (g), and D is the duration of the experiment (days).

✓ Survival Rate (SR) of larvae

SR (%) = (FN - IN) /IN x 100 where FN is the Final Number, and IN the Initial Number per tank.

2.6 Determining the Nutrient Composition of Production Substrates

Nutritional parameters (protein, lipid and dry matter content) were analyzed at the end of the trial for the larvae, and the nutritional and chemical parameters of the substrates were also analyzed at the start and end of the trial.

The composition of total nitrogen, total phosphorus and potassium along with the dry matter and ash content were determined for the different substrates at the laboratory of soil sciences at Abomey-Calavi University using the following methods: pH (water) and pH (KCI) were determined respectively by the potentiometric method with a soil/distilled water ratio of 1/2.5 and a soil/KCl 1 N solution ratio of 1/2.5 (Jackson, 2018). Total nitrogen was determined to use the Kieldahl method (Kieldahl, 1883). The content of assimilable phosphorus (P ass) was determined to use the Bray 1 method (Bray and Kurtz, 1945). Exchangeable potassium was determined to use the (Helmke and Sparks, 1996) method. The level of organic matter was determined to use the method of (Bell, 1964).

2.7 Statistical Analysis

Statistical analysis was performed using the STATVIEW program (version 5.01) at a probability level of 5%. Analysis of variance with a classification criterion (ANOVA 1) was used to check the normality and homogeneity of the data. Fisher's LSD test was also used to make paired comparisons of the different means.

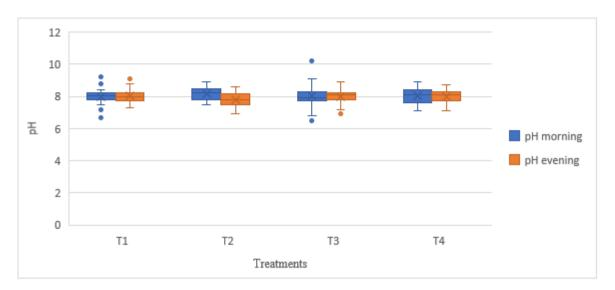
3. RESULTS AND DISCUSSION

3.1 Results

3.1.1 BSF larvae production substrates physico-chemical parameters

The physicochemical parameters (temperature, pH, moisture) of the BSF larvae substrate production were monitored throughout the experimental period to assess the raising conditions for the larvae. The averages and standard deviations of these parameters during our test are shown in Figs. 1, 2 and 3.

pH values in evening are lower than that of the morning in treatments T2, T3 and T4 (Fig. 1).



Atchamou et al.; Eur. J. Nutr. Food. Saf., vol. 16, no. 11, pp. 240-251, 2024; Article no.EJNFS.127140

Fig. 1. Variation of pH in different treatments during BSF larvae production

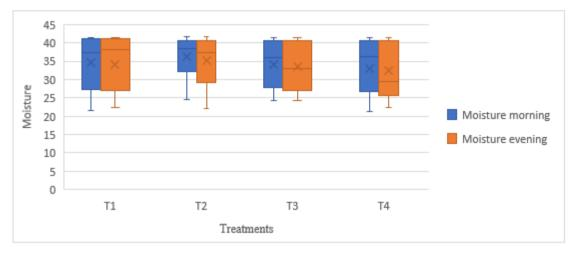


Fig. 2. Variation of moisture in different treatments during the BSF larvae production

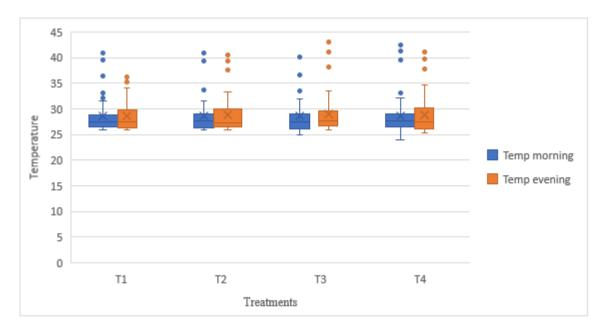
Fig. 2 shows the evolution of moisture during the production of BSF larvae in the different substrates. The average level of moisture in the evening is slightly higher than that of the morning in all treatments.

Fig. 3 shows the variation in substrate temperature for the production of BSF larvae in the different treatments. The average temperature maintained the same trend in all treatments, with a slight increase in the evening as opposed to the morning.

3.1.2 Productivity of BSF larvae

The productivity of MSN larvae after 14 days of experimentation is presented in Table 2. These results showed that there is no significant difference (p>0.05) between the treatments (T1, T2, T3 and T4) for final

(FB). final biomass average weight (FAW), weight gain (WG), substrate degradation rate (SDR) and survival rate (SR). Final average weight (FAW) and final biomass (FB) during the test varied respectively from 0.031±0.01 g (T2) to 0.056±0.02 g (T4) and 2046.92±179.78g (T2) to 3872.45±493.92g (T4). The survival rate varied from 94.46±3.48% (T2) to 99.17±0.85% (T4). The substrate degradation rate progressed from 13.37±0.56 (T3) to 19.63±4. 96% (T4). The daily average gain (DAG) recorded during the test varied significantly between T2 and T4 (p<0.05). Fig. 5 shows that this variation is from 0.58±12.84 g/d (T2) to 44.05±35.27 g/d (T4). The best Efficiency Conversion food Ingest (ECI) was obtained with T3 and T4 (p<0.05). Overall, T3 and T4 are the best substrates for producing black soldier fly larvae.



Atchamou et al.; Eur. J. Nutr. Food. Saf., vol. 16, no. 11, pp. 240-251, 2024; Article no.EJNFS.127140

Fig. 3. Variation of temperature in different treatments during BSF larvae production

Parameters	Substrate T1	Substrate T2	Substrate T3	Substrate T4
IB (g)	674.05±0.00 ^a	674.05±0.00 ^a	674.05±0.00 ^a	674.05±0.00 ^a
IMW (g)	0.03±0.00 ^a	0.03±0.00 ^a	0.03±0.00 ^a	0.03±0.00 ^a
FB (g)	2321.42±19.69 ^b	2046.92±37.99 ^a	2835.78±8.89 ^a	3872.45±0.722 ^a
FMW (g)	0.03±0.01ª	0.03±0.01ª	0.04±0.01 ^{bc}	0.06±0.02°
WG (g) / larvae	0.005±0.00 ^a	0.002±0.00 ^a	0.013±0.00°	0.027±0.00 ^{cd}
ECI (%)	19.34±3.42 ^{cb}	17.05±4.49°	23.63±6.70 ^b	32.27±12.34ª
SR (%)	96.15±2.56ª	94.46±3.48 ^a	95.88±1.77 ^a	99.17±0.85 ^b
SDR (%)	80.34±4.96 ^a	86.55±2.08 ^a	86.63±0.56 ^a	83.92±1.66 ^a

Table 2. Black soldier fly larvae productivity parameters

Values are expressed as mean \pm standard deviation. Values in the same line with a letter in common are not significantly different (p>0.05).

Table 3. Biochemical com	position of the production	on substrates of BSF larvae

Treatments	Substrate T1	Substrate T2	Substrate T3	Substrate T4
рН	4.75±0.02 ^a	4.53±0.05 ^b	4.71±0.01ª	4.73±0.02 ^a
Moisture (%)	60.57±2.59 ^b	64.52±1.89 ^{ab}	65.11±2.26ª	64.73±2.01 ^{ab}
Nitrogen total (%)	1.88±0.19 ^b	1.87±0.27 ^b	1.70±0.05 ^b	2.66±0.31ª
Assimilable phosphorus (ppm)	16.85±0.76ª	17.47±0.47ª	16.72±0.36 ^a	16.30±1.01ª
Potassium (meq/100g)	0.39±0.06 ^{ab}	0.47±0.04ª	0.28±0.07 ^b	0.31±0.18 ^b
Dry matter (%)	39.43±3.23ª	35.48±2.37 ^b	34.89±2.69 ^b	35.27±1.96 ^b
Ash (%)	4.61±0.39 ^a	4.53±0.22 ^a	4.69±0.13ª	4.74±0.21ª
Organic matter (%)	95.39±0.41ª	95.47±0.35 ^a	95.31±0.57 ^a	95.26±0.13 ^a

Values are expressed as mean ± standard deviation. Values in the same line with a letter in common are not significantly different (p>0.05).

3.1.3 Nutrient quality of black soldier fly larvae and production substrates

The biochemical composition of the substrates production of BSF larvae (Table 3) varied significantly according to parameters in the treatments (p<0.05). pH values vary from 4.53 ± 0.05 (T2) to 4.75 ± 0.02 (T1). Moisture

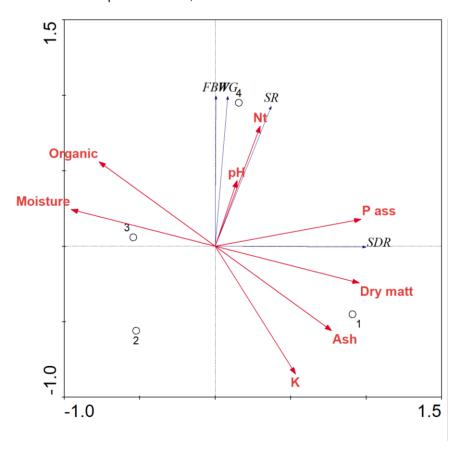
values varied from $60.57\pm2.59\%$ (T1) to $65.11\pm2.26\%$ (T3). There was a significant difference (p<0.05) between treatments T1 and T3. Nitrogen total values ranged from $1.70\pm0.05\%$ (T3) to $2.66\pm0.31\%$ (T4). There was no significant difference (p>0.05) between treatments for organic matter and ash content.

Table 4 presents the biochemical composition of BSF larvae produced from the substrates during our experiment. A significant difference (p<0.05) variation of biochemical composition parameters according to the treatments is observed (p<0.05). The best protein and ash values of BSF larvae are obtained with T3. The nutritional profile of larvae from substrates T2 (43.88±0.42) and T4 (43.63±0.56) gives a lower protein content than substrates T1 (44.62±0.06) and T3(45.5±0.13), while the lipid profile for larvae from substrates T2 (35.95 ± 0.04) and Τ4 (36.09 ± 0.01) respectively is lower than substrates T1 (36.15±0.04) and T3(36.21±0.02). From the analysis of these two main nutritional parameters, T3 treatment was the best, followed by T1 treatment.

Fig. 4 shows the influence of chemical parameters composition (moisture, organic matter content, pH, total nitrogen, assimilable phosphorus, dry matter, ash and potassium) of the substrate on zootechnical and nutritional performances of BSF larvae. In terms of zootechnical and nutritional performances, the

decomposition rate of the substrates and the initial average weight (IAW) and final average weight (FAW) of the larvae are presented.

This figure shows that all the chemical and zootechnical parameters are found in the positive parts of axes 1 and 2 (in the 1.5 boundary definition zone and the negative bounds with no parameters). This observation proves that these parameters are not unfavorable for BSF larvae production. There is therefore a correlation between abiotic and biological factors of production. This means that humidity, organic matter content, pH, total nitrogen, assimilable phosphorus, dry matter, ash and potassium are all at reasonable values for a good rate of substrate decomposition, hence the reasonable average weights obtained. This implies that physicochemical parameters generally influence BSF larvae growth parameters and chemical composition. Specifically, the figure shows that total nitrogen (protein) levels are linked to pH and larval survival. All these parameters therefore influenced the level of productivity of each substrate obtained.





Biochemical composition by treatment (%)	Substrate T1	Substrate T2	Substrate T3	Substrate T4
Protein	44.62±0.06 ^b	43.88±0.42°	45.5±0.13 ^a	43.63±0.56°
Fat	36.15±0.04 ^{ab}	35.95±0.04°	36.21±0.02ª	36.09±0.01 ^b
Dry matter	68.37±0.31 ^b	61.46±0.42°	67.49±1.03 ^b	72.6±1.09 ^a
Ash	13.30±0.08°	13.75±0.17 ^b	14.78±0.10 ^a	10.33±0.24 ^d

Table 4. Biochemical composition of black soldier fly larvae

Values are expressed as mean \pm standard deviation. Values in the same line with a letter in common are not significantly different (p>0.05)

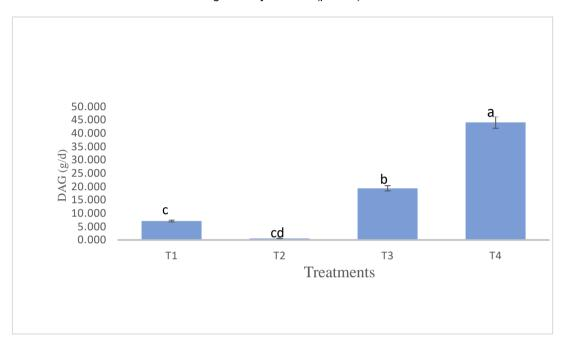


Fig. 5. Variation of Daily Average Gain in different treatments during BSF larvae production

Fig. 5 shows the variation of Daily Average Gain (DAG) in different treatments. There is a significant difference (p<0.05) according to the treatments. The best DAG are obtained with treatments T3 and T4.

3.2 Discussion

Variations in physicochemical parameters in grow-out tanks are within the tolerances of *Hermetia illucens*. (Pieters and Pretorius, 2014) reported that the ecological requirement of the BSF is between 24°C and 36°C. The variations in average temperature (28.60°C to 28.87°C) observed during this experiment are within this range. (Ma et al., 2018) demonstrated that BSF larvae have a better survival rate when the pH is between 6 and 10. These values coincide with those found in this study (7.97 to 8.02). (Warburton et al., 2002) demonstrated that the more BSF larvae consume their food substrate, the more heat is released, due to intense microbial activity, and the higher the substrate

temperature is. This may justify the maximum temperature values obtained at the start of the experiment in the tanks. The drop in temperature in our trial is most likely attributable to the reduction in food intake as the larvae enter pupation (Warburton et al., 2002, Kilonzi et al., 2024).

The final average biomass weight ranged from 31 ± 0.01 mg (T2) to 56 ± 0.02 mg (T4). These values corroborate those found by(Ma et al., 2018) after mixing wheat bran and maize meal with the BSF larval grow-out substrate by varying the pH of the substrates. (Ma et al., 2018) showed in their study on the effect of the initial substrate pH on the biological growth of BSF larvae that the best survival rates (94.46±3.48% to 99.17±0.85%) were observed when the pH was between 6 and 10. This study confirms the substrate pH and larval survival rates observed during this experiment. Also, (Cheng et al., 2017) working on the effects of food waste moisture content on residue separation, growth and larval

survival in BSF bioconversion found similar results. (Banks et al., 2014) assessed the effects of fecal sludge moisture content in BSF bioconversion at 65%, 75% and 85% moisture content, and reported that moisture content has a significant effect on the dry weight of foreskins, with the heaviest foreskins obtained at 85% moisture content. This hypothesis confirms the better results obtained for T3 and T4, which had the highest moisture content and best daily average gain (DAG) and Efficiency Conversion food Ingest (ECI) respectively.

Furthermore, analysis of the nutrient composition of production substrates indicates that the type of substrate used in production systems could have a significant influence on the productivity of BSF larvae. Raising black soldier flies requires the knowledge of the raw materials available to make up their living substrate. These BSF larvae can degrade organic waste compared with other species of raising insects (Oonincxet al., 2015, Wang and Shelomi, 2017). They can reduce the total mass of organic household waste by 65.5 to 78.9% (Diener et al., 2011). The total nitrogen content recorded in the substrates varied from 1.70% (T1) to 2.66% (T4). (Bosch et al., 2019) reviewed the studies analyzing the conversion of organic resources by Hermetia illucens and found a higher conversion rate in waste containing more protein. This assertion is confirmed by the results of our studies where the T4 treatment containing more protein induced the highest productivity of BSF larvae. In addition, these results could also be due to the better physicochemical conditions (humidity, temperature, pH) in the T4 treatment compared with the other treatments. (Sheppardet al., 2002) reported that BSF larvae tolerate substrate humidity of between 30 and 90%.

According to (Kalova and Borkovcova, 2013), the best substrate reduction is observed on rich substrates in plant material compared to other substrate sources. This assertion is contrary to our results, since the rate of reduction or degradation did not vary significantly according to the treatment, even though animal co-products (fish or poultry viscera) were present in T3 and T4. This difference could be explained much more by the nutritional quality of the substrates. Indeed, (Barragan et al., 2018) demonstrated that BSF larvae develop well on protein-rich substrates, particularly when а good nitrogen/carbohydrate balance is achieved. The carbohydrate material used here is brewer's grains, which are incorporated at the same rate

in all treatments. Furthermore, (Nyakeri et al., 2017) reported that in the recovery of organic waste, substrate reduction values (> 50%) also depend on the BSF larvae production technology.

The substrates also showed high levels of phosphorus (P) and potassium (K). The assimilable phosphorus content of the substrates varied from 16.30 ppm (T4) to 17.47 ppm (T2) and the potassium content varied from 0.28 meg/100g (T3) to 0.47 meg/100g (T2). Accordina to (Quilliam et al.. 2020). these residual substrates rich in N. P and K make excellent organic fertilizers for agriculture.

Nutritionally, the biochemical composition of BSF larvae in terms of protein content depended on the type of substrate as well as the stage of larval development (Bouafou et al., 2008). In accordance with the results of the present study. it appears that the protein content varies depending on the substrates used. The protein content of BSF larvae from the different substrates varies from 43.63% to 45.5% respectively at the T4 and T3 treatments. These values are lower than those obtained (59.65% and 47.89%) by (Ouedraogo et al., 2015) and 2020) (Gougbedji et al., respectively. Nevertheless, our results are slightly higher than that of 41.9% obtained by (Bouafou et al., 2006). BSF larvae protein content can be estimated at approximately 42.1 (St-Hilaire et al., 2007). The high protein level obtained at all the treatments could be explained by the use of soya okara in substrate composition. The BSF larvae produced by tofu by-products show an excellent protein content (Hosseindoust et al., 2010). The lipid content of BSF larvae at the end of our study varied between 36.15± 0.04% to 36.21±0.02%. These values are lower than those (37.03 ± 0.81) found by (Hosseindoust et al., 2010). This variation in the protein and lipid composition of BSF larvae can also be due to the technological diagram production used (Hêdji et al., 2014) and (Zulkifli et al., 2023).

The most effective substrate, T4, is an opportunity for fly larvae producers who have access to poultry viscera apart from other production or processing residues. In the event that the producer does not have access to poultry viscera in his area, he can resort to the viscera of marinated or unmarinated fish along with the other constituent materials of this T3 substrate.

This work did not take into account all available substrates, and it would be desirable to continue this work in other agro-ecological zones where the availability of other wastes (agricultural, animal or fishery) can be used to clean up the environment.

4. CONCLUSION

This study showed that biochemical composition of the substrate production had a major influence on larval productivity, such as the total larval yield and the individual body weight of the larvae. Protein content, humidity, temperature and pH of the substrate are determining factors for BSF larvae production in the level of yield. Substrates composed of brewers' grains, palm kernel cake. soya okara, poultry or marine fish viscera and crushed leaves of Moringa oleifera mixed in different proportions can be valued in BSF larvae production. The best productivity and quality of BSF larvae are obtained with treatments T3 and T4 composed of brewer's spent grain, soya okara, palm kernel cake and poultry or marine fish viscera. Also, using these substrates, allow a reduction in the maturity period of the BSF larvae and improve its quality as livestock food ingredients. The application of these results can improve the production of poultry and fish meat wastes that can be used to increase the production of biomass from larvae.

DISCLAIMER (ARTIFICIAL INTELLIGENCE)

Author(s) hereby declares that NO generative AI technologies such as Large Language Models (ChatGPT, COPILOT, etc) and text-to-image generators have been used during writing or editing of this manuscript.

COMPETING INTERESTS

Authors have declared that no competing interests exist.

REFERENCES

- Aniebo, A., Wekhe, S., Erondu, E., Owen, O., Ngodigha, E., & No, I. (2008). Sustainable commercial maggot production (maggotry) for animals & aquafeeds in Rivers State, South Nigeria. *International Journal of Biotechnology and Biochemistry, 4*, 197– 205.
- Banks, I. J., Gibson, W. T., & Cameron, M. M. (2014). Growth rates of black soldier fly larvae fed on fresh human feces and their implication for improving sanitation.

Tropical Medicine & International Health, *19*(1), 14–22. https://doi.org/10.1111/tmi.12231

- Barragan-Fonseca, K. B., Dicke, M., & Van Loon, J. J. A. (2018). Influence of larval density and dietary nutrient concentration on performance, body protein, and fat contents of black soldier fly larvae (*Hermetia illucens*). Entomologia Experimentalis et Applicata, 166(9), 761-770. https://doi.org/10.1111/eea.12699
- Bell, J. S. (1964). On the Einstein-Podolsky-Rosen paradox. *Physics*, 1(3), 195–200.
- Bosch, G., Van Zanten, H. H. E., Zamprogna, A., Veenenbos, M., Meijer, N., et al. (2019). Conversion of organic resources by black soldier fly larvae: Legislation, efficiency, and environmental impact. *Journal of Cleaner Production*, 222, 355–363. https://doi.org/10.1016/j.jclepro.2019.02.27 5
- Bouafou, K. G. M., Kouame, K. G., Amoikon, K. E., & Offoumou, A. M. (2006). Potentiel pour la production d'asticots sur des sousproduits en Côte d'Ivoire. *Tropicult*, 24(3), 157–161.
- Bouafou, K. G. M., Zannou-Tchoko, V., Konan, B., & Kouame, K. G. (2008). Etude de la valeur nutritionnelle de la farine d'asticots séchés chez le rat en croissance. *Revue Ivoirienne des Sciences et Technologie*, 12, 215–225.
- Bray, R., & Kurtz, L. (1945). Determination of total organic and available forms of phosphorus in soils. *Soil Science, 59*, 39– 45.
- Cheng, J., Chiu, S., & Lo, I. (2017). Effects of moisture content of food waste on residue separation, larval growth, and larval survival in black soldier fly bioconversion. *Waste Management*, 67, 315–323. https://doi.org/10.1016/j.wasman.2017.05. 034
- Diener, S., Zurbrügg, C., Roa Gutiérrez, F., Nguyen, H., Morel, A., et al. (2011). Black soldier fly larvae for organic waste treatment: Prospects and constraints. In *Waste Safe 2011: 2nd International Conference on Solid Waste Management in Developing Countries* (pp. 978–984). Khulna, Bangladesh.
- Djissou, A. S. M., Adjahouinou, D. C., Koshio, S., & Fiogbé, E. D. (2016). Complete replacement of fish meal by other animal protein sources on growth performance of *Clarias gariepinus* fingerlings. *International Aquatic Research, 8*, 333–341.

- Dortmans, B., Diener, S., Verstappen, M. P., & Zurbrugg, C. (2017). *Black Soldier Fly biowaste treatment: A step-by-step guide*. Swiss Federal Institute of Aquatic Science and Technology. https://www.dora.lib4ri.ch/eawag/islandora/ object/eawag:15615
- Dzepe Togue, D. (2021). Production et valorisation des larves de mouche soldat noire. Hermetia illucens (Diptera: Stratiomydae). PhD thesis, Unité de Recherche de Biologie et Écologie Appliquées (URBEA). University of Dschang, Foto, Cameroon.
- Gougbedji, A., Agbohessou, P., Lalèyè, P. A., Francis, F., & Megido, R. C. (2020). Inventaire des coproduits agricoles potentiellement utilisables pour la production de pupes de mouche *Hermetia illucens* (L. 1758) pour l'alimentation piscicole au Bénin. *Tropicultura, 38*, 1–18. https://doi.org/10.25518/2295-8010.1587
- Gougbedji, M. U. A. (2022). Valorisation de coproduits agricoles pour l'élevage de la mouche-soldat noire, Hermetia illucens (L. 1758) visant l'alimentation du tilapia du Nil Oreochromis niloticus (L. 1758) au Bénin (Doctoral thesis). Gembloux Agro-Bio Tech, Université de Liège, Belgique. https://hdl.handle.net/2268/294861
- Hêdji, C., Houinato, M., Yêhouénou, B., & Fiogbé, E. (2014). Effect of packaging on the microbiological quality of chicken and fish viscera flour. *International Journal of Current Microbiology and Applied Sciences*, 10(3), 233–242. https://doi.org/10.20546/ijcmas.2014.103.0 32
- Helmke, P., & Sparks, D. (1996). *Methods of soil analysis: Part 3-Chemical methods*. Soil Science Society of America Book Series. https://doi.org/10.2136/sssabookser5.3
- Hosseindoust, A., Ha, S. H., Mun, J. Y., & Kim, J. S. (2023). Quality characteristics of Black Soldier Flies produced by different substrates. *Insects*, 14, 500. https://doi.org/10.3390/insects14060500
- Jackson, M. (2018). Soil chemical analysis: Advanced course: A manual of methods useful for instruction and research in soil chemistry, physical chemistry of soils, soil fertility and soil genesis. UW-Madison Libraries Parallel Press.
- Kalova, M., & Borkovcova, M. (2013). Voracious larvae *Hermetia illucens* and treatment of selected types of biodegradable waste. *Acta Universitatis Agriculturae et*

Silviculturae Mendelianae Brunensis, 61(1), 77–83. https://doi.org/10.11118/actaun2013610100 77

- Kenis, M., Kone, N., Chrysostome, C. A. A. M., Devic, E., Koko, G. K. D., et al. (2014). Insects used for animal feed in West Africa. *Entomologia*, *2*, 218.
- Kilonzi, B. M., Andika, D. O., & Mweresa, C. K. (2024). Utilization of black soldier fly and housefly as biodegradation agents of dairy wastes and source of animal feed. *Eastern African Journal of Agricultural Biotechnology*, 7(2), 59-70.
- Kjeldahl, J. (1883). New method for the determination of nitrogen. Chem. News, 48(1240), 101–102; Neue Methode zur Bestimmung des Stickstoffs in organischen Zeitschrift Körpern. für Analvtische Chemie, 22, 366-382; En ny Methode til Kvaelstofbestemmelse i organiske Stoeffer. Medd. Carlsberg Lab., 2(1), 1-27; Sur une nouvelle méthode de dosage de l'azote dans les substances organiques. (French summary: Résumé edu CR Trav. Lab. Carlsberg; separately paged section). 1883, 2, 1–12.
- Kpogue, D. N. S., Vodounnou, J. V., Sanoussi, S., Montchowui, E., & Fiogbé, E. D. (2022). Utilization of marine fish viscera in African snakehead fish fingerlings (Parachanna obscura, Gunther, 1861) feeding: Zootechnical parameters and body composition. International Journal of Biological and Chemical Sciences, 16(5), 2330-2339.
- Ma, J., Lei, Y., Rehman, K., Yu, Z., Zhang, J., et al. (2018). Dynamic effects of initial pH of substrate on biological growth and metamorphosis of black soldier fly (Diptera: Stratiomyidae). *Environmental Entomology*, 47(1), 159-165. https://doi.org/10.1093/ee/nvy168
- Mongbo, R., Sodjinou, E., Chikou, A., & Adjile, A. (2014). *Final evaluation of the socioeconomic impact of the project*. Study report, Projet de Vulgarisation de l'Aquaculture Continentale (PROVAC) Benin.
- Nyakeri, E. M., Ogola, H. J., Ayieko, M. A., & Amimo, F. A. (2017). Valorization of organic waste material: Growth performance of wild black soldier fly larvae (*Hermetia illucens*) reared on different organic wastes. *Journal of Insect Science* & *Food Feed*, 3, 1–10. https://doi.org/10.3920/JIF2017.0035

- Oonincx, D. G. A. B., Broekhoven, S., Huis, A. V., & Loon, J. J. A. (2015). Feed conversion, survival and development, and composition of four insect species on diets composed of food by-products. *PLOS ONE*, *10*(12), e0144601. https://doi.org/10.1371/journal.pone.01446 01
- Ouedraogo, B., Gnanda, I. B., Sanfo, R., Zoundi, S. J., & Bayala, B. (2015). Étude comparative des performances réalisées avec l'incorporation de la farine de coproduits de volaille et la farine des asticots dans des rations de poulets de chair au Burkina Faso. *Revue Ivoirienne des Sciences et Technologie, 25*, 148–161.
- Parra Paz, A., Carrejo, N., & Gómez Rodríguez, C. (2015). Effects of larval density and feeding rates on the bioconversion of vegetable waste using Black Soldier Fly larvae Hermetia illucens (L.) (Diptera: Stratiomyidae). Waste and Biomass Valorization, 6, 1059–1065.
- Paul, A., Frederich, M., Uyttenbroeck, R., Filocco, S., Hatt, S., et al. (2015). Proximate analysis of seeds from some field crops. *Scientific Bulletin. Series F. Biotechnologies, 19*, 354–359.
- Pieters, E., & Pretorius, Q. (2014). Nutritional evaluation of dried larvae and pupae meal of the housefly (Musca domestica) using chemical and broiler-based biological assays. *Animal Production Science*, *54*(4), 347–355. https://doi.org/10.1071/AN13108
- Quilliam, R., Nuku-Adeku, C., Maquart, P., Little, D., Newton, R., & Murray, F. (2020). Integrating insect frass biofertilizers into sustainable peri-urban agro-food systems. *Journal of Insect Science & Food Feed*, 6, 315–322.

https://doi.org/10.3920/JIF2020.0007

Sankara, F., Pousga, S., Coulibaly, K., Nacoulma, J. P., Ilboudo, Z., et al. (2023). Optimization of production methods for Black Soldier Fly larvae (*Hermetia illucens* L.) in Burkina Faso. *Insects, 14*, 776.

- Segnon, C. B., Djissou, A. S. M., Kpogue Gangbazo, D. N. S., & Aboh, A. B. (2024). Evaluation of the digestibility of diets containing soy okara in *Clarias gariepinus* (Burchell, 1822) fries raised in a controlled environment in Benin. *Asian Journal of Fisheries and Aquatic Research*, 26(5), 1– 9.
- Sheppard, D., Tomberlin, J., Joyce, J., Kiser, B., & Sumner, S. (2002). Rearing methods for black soldier fly (Diptera: the Stratiomvidae). Journal Medical of Entomology, 39(5). 695-698. https://doi.org/10.1603/0022-2585-39.5.695
- St-Hilaire, S., Sheppard, C., Tomberlin, J. K., Irving, S., Newton, L., McGuire, M. A., et al. (2007). Fly prepupae as a feedstuff for rainbow trout, *Oncorhynchus mykiss. Journal of the World Aquaculture Society*, *38*(1), 59–67. https://doi.org/10.1111/j.1749-7345.2007.00102.x
- Tambeayuk, M. A., Kamga, M. A., & Taiwo, O. J. (2023). The performance of Black Soldier Fly larvae (*BSFLs*), *Hermetia illucens* L. (Diptera: Stratiomyidae), as a function of the substrate used: A review. Journal of Geoscience and Environment Protection, 11, 133–152.
- Wang, Y., & Shelomi, M. (2017). Review of black soldier fly (*Hermetia illucens*) as animal feed and human food. *Foods*, *6*(91), 1-23. https://doi.org/10.3390/foods6070091
- Warburton, K., & Hallman, V. (2002). Processing of organic materials by the soldier fly, *Hermetia illucens*. In *Integrated biosystems* for sustainable development (pp. 118– 129). Rural Industries Research and Development Corporation.
- Zulkifli, S., Jayanegara, A., Pramudya, B., Fahmi, M. R., & Rahmadani, M. (2023). Alleviation of selected environmental waste through biodegradation by black soldier flv (Hermetia illucens) larvae: A metaanalysis. Recycling, 1 - 13.83(8), https://doi.org/10.3390/recycling8030083

Disclaimer/Publisher's Note: The statements, opinions and data contained in all publications are solely those of the individual author(s) and contributor(s) and not of the publisher and/or the editor(s). This publisher and/or the editor(s) disclaim responsibility for any injury to people or property resulting from any ideas, methods, instructions or products referred to in the content.

© Copyright (2024): Author(s). The licensee is the journal publisher. This is an Open Access article distributed under the terms of the Creative Commons Attribution License (http://creativecommons.org/licenses/by/4.0), which permits unrestricted use, distribution, and reproduction in any medium, provided the original work is properly cited.

Peer-review history: The peer review history for this paper can be accessed here: https://www.sdiarticle5.com/review-history/127140