





SCIENCEDOMAIN international www.sciencedomain.org

Ethnopharmacological Survey of Plants Used for Immunological Diseases in Four Regions of Morocco

Amal EL Hamsas EL Youbi^{1,2*}, Ibtissam Ouahidi³, Latifa EL Mansouri², Abdeljlil Daoudi¹ and Dalila Bousta²

¹Laboratory of Bioactive Molecules (LMBSF), Faculty of Sciences and Techniques of Fez, Morocco. ²LPAMSN, National Institute of Medicinal and Aromatic Plants, Taounate, Morocco. ³Higher Institute of Nursing Professions and Technical Health, Fez, Morocco.

Authors' contributions

This work was carried out in collaboration between all authors. Authors AEHEY, DB and LEM designed the study. Authors AEHEY and DB performed the statistical analysis, wrote the protocol and wrote the first draft of the manuscript. Authors DB, AEHEY, AD and IO managed the analyses of the study and the literature searches. All authors read and approved the final manuscript.

Article Information

DOI: 10.9734/EJMP/2016/12946 <u>Editor(s):</u> (1) Daniela Rigano, Department of Chemistry of Natural Compounds, University Federico II of Naples, Italy. (2) Marcello Iriti, Professor of Plant Biology and Pathology, Department of Agricultural and Environmental Sciences, Milan State University, Italy. <u>Reviewers:</u> (1) Asya Pencheva Dragoeva, University of Shumen, Bulgaria. (2) Ramiro Quintanilla-Licea, Universidad Autonoma de Nuevo Leon (UANL), Mexico. Complete Peer review History: http://sciencedomain.org/review-history/13539

Original Research Article

Received 24th July 2014 Accepted 3rd December 2014 Published 3rd March 2016

ABSTRACT

Several ethnopharmacology studies have been conducted on medicinal plants used in traditional medicine to treat diseases related to digestive disorder, diabetes and hypertension etc. However, no study has focused on how the plants can be used to treat diseases related directly or indirectly to the immune system dysfunction.

The aim of this work is to study and to determine the therapeutic natural profile used in the Moroccan folk medicine to treat ten diseases related directly or indirectly to immune system dysfunction. Namely, Asthma, Allergy, Cancer, Eczema & Psoriasis, Hepatitis, Infectious diseases, Arthritis-rheumatoid, Rheumatism, inflammation pathologies and immune system depression.

^{*}Corresponding author: E-mail: amal.elyoubi@gmail.com;

Ethnobotanical interviews were conducted out in four regions of Morocco from April 2006 to June 2008. A total of 140 interviews were carried out about plants used for immune system dysfunction using a formulary support.

The data of this study led to identify 130 medicinal plants belonging to 116 genera and 52 botanical families in four regions of Morocco; Fez-Boulmane (FB), Meknes-Tafilalt (MT), Tanger-Tetouan (TT) and Marrakech-Tensift-AI Haouz (MTH). The best families represented were: Asteraceae 36.5%, Lamiaceae 25% and Apiaceae 19.23%. The total species plants used correspond to the following percentages; 16% to treat Allergy, 18% Arthritis-rheumatoid, 40% Asthma, 28% Cancer, 13% Inflammation, 32% Rheumatism, 22% Infections diseases, 31% Eczema & Psoriasis, 20% Hepatitis and 9% immune system depression. Of these species, 3.07% are endemic to Morocco, 18.46% are common weeds, 2.77% are semi-cultived and naturalized and the rest 75.7% are native to flora. The survey showed that leaves were the most used part. The majority of the traditional medications are prepared as decoction and infusion 29%. Globally, both modes of administration are used to treat diseases. Internal administration mode is presented by oral ingestion which is the most used route 76%. However, the external administration modes are highly used to treat some pathology such as Eczema and Rheumatism.

In conclusion, this study showed the pattern of single Moroccan herbs or herbal formulae that are used in treating ten diseases related to immune system dysfunction. Further, clinical trials are needed to evaluate the efficacy and safety of plants for the treating of these pathologies.

Keywords: Morocco; medicinal plants; ethnopharmacology; immune diseases.

1. INTRODUCTION

The traditional medicine practice is part of therapeutic habits based solely on experience and observation handed down from generation to another (orally or in writing) [1]. Acording to the World Health Organization (WHO) about 65-80% of the world's population in developing countries depends esentialy on plants for their primary health care due to poverty and lack of aces to modern medicine [2,3], where nearly 300.000 plant species were identified to have medicinal properties [4]. In Morocco, the traditional medicine plays an important role because of the diversity of plants and their uses [3]. More than 40.000 species from 150 families and 940 genera spread across the country with an area of 715.000 km² [5-8]. A large number of these plants are endemic [8,9]. These plants tend to be used in: hypertension and diabetes [10-12], cardiovascular affection [13,14], neurodegenerative diseases [15,16] and several other diseases. In this study, we are interested in plants that are used to treat the diseases related directly or indirectly to the immune system dysfunction because this area never was studied. So the important role of immune system has been previously determined. Indeed this system, like all systems, may lose its balance which causes the appearance of immunological pathologies. Most other immune disorders result from

either an excessive immune response, an 'autoimmune attack or an immune system depression. In the case of immunodepression opportunistic diseases such many as: immunodeficiency, cancercan be developed. Medically, conventional medicine today has means to explore and to modify the spontaneous course of immune responses. In fact, transplantation of cells, thymic extracts injection, immunotherapy and the immunomodulatory therapy are part of the therapeutic arsenal for the treatment of these pathologies. It is unfortunate that these approaches show their serious side effects thus to the treatment cost. So the research of the new bioactive molecules stripped of side effects and cheaper in the treatment cost is a tremendous interest.

It is known that plants are always the source of new molecules, for this the present study aims to describe and to collect some information about plants usually used by Moroccan folk medicine to treat the diseases related directly or indirectly to the immune system disorders in four regions of Morocco and to identify the natural drugs commonly used in the immune system dysfunction such as: Cancer, Asthma, Allergy, Rheumatism, Arthritis-rheumatoid, Infectious diseases, Hepatitis, Eczema & Psoriasis, Inflammation pathologies and immune system depression.

2. MATERIALS AND METHODS

2.1 Areas Studies

The choice of regions under survey is based on historical events diversity including several cultural civilizations living in Morocco.

The Areas studies characters (Fig. 1):

 \triangleright Fez-Boulemane region: Located in the North-Central of the kingdom, and it is considered a crossroads between the East, the North East, and the South western united. It covers an area of 20.318 km², or 2.85% of the national territories, divided between the provinces of Fez, Sefrou and Boulmane. It includes 15 urban area and 48 rural communes. Normally, the Fez-Boulmane region is characterized by three types of climates; continental climate in the north, cold and wet in mountainous areas and semi-arid climate in the high hills of Boulemane. Depending on the type of prevailing climate, this region has a varied environmental diversity from one province to another. In 1994, its population is 1.322.473 inhabitants, representing 5.1% of the total population.

⊳ Meknes-Tafilalet region: Located in the North of the country, it consists of the Prefecture of Meknes- El Menzah, the Prefecture of AI Ismailia and EI Hajeb, Ifrane, Khenifra, and Errachidia provinces. In addition to thus, it consists of 25 municipalities, an urban community and 111 rural communes. Its area covers 79.210 km², or 11.14% of the national territories. At the regional level, there are three main climatic areas; a semi continental Mediterranean climate is located mainly in the prefecture of Meknes, and the province of El Hajeb. A harsh and snowy winter's climate it extends over the Middle Atlas and Moulouya. At last, a desert climate is dominant over the entire province of Errachidia. So, its population is 1.903.790 inhabitants in 1994 which represents 7.3% of the total population.

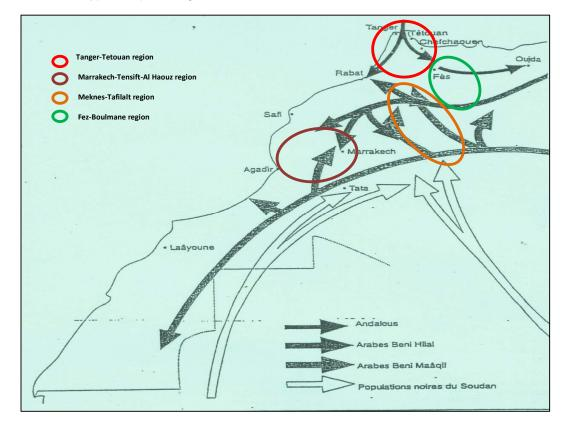


Fig. 1. Ethnopharmacological regions studied and cultural civilizations lived in Morocco

- Marrakech-Tensift-Al Haouz region: \triangleright Located in the central regions to the west it is divided into four provinces; Essaouira, Kelâa Sraghna Al Haouz, Chichester and prefectures; Marrakech-Menara, three Marrakech-Medina and Sidi Youssef Ben Ali. It has 16 rings and 216 municipalities with 18 municipalities. The region of Marrakech-Tensift-Al Haouz covers 31.160 km² area equivalents to 4.4% of the national territories. Generally, the climate of this region is arid or semi-arid and humid in general in the Atlas (from 1500 m to 2000 m above sea level) and the coastline. Indeed, its population is estimated at 2.724.204 inhabitants in 1994 which represents 10% of the total population.
- Tanger-Tetouan region: Located at the extreme Northwest of the Kingdom of Morocco. Tanger-Tetouan region is bounded on the north by the Strait of Gibraltar and the Mediterranean to the west by the Atlantic Ocean, south by the Gharb region and Taza - Al Hoceima -Taounate. Covering an area of 11.570 km², or 1.6% of the national territories, the region is in the field of Mediterranean climate and consists of four units in a homogeneous environment: the Tanger. the coast, Mediterranean basins and Jbala Loukkos. Currently, it consists of two prefectures are Tangier-Assilah and Fahs-Bni Makada, and three provinces namely province of Chefchaouen, Larache and Tetouan. The region includes 10 clubs, 87 rural communes and 13 municipalities. Its population is 2.04 million inhabitants in 1994, representing 8% of the total population. In view of its size, the area is considered one of the most populated parts of Morocco and most densified (176 inhabitants/km in 1994 against 37 in the country).

2.2 Ethnobotanical Survey

According to method described by El Rhaffari and Zaid [9]. Our survey is based on three pathways:

- 1) Healers and traditional healers;
- 2) Herbalists;
- 3) Carried out.

This methodology was carried to collect information related to plants used in traditional

medicine in those regions. For this purpose, a questionnaire model was prepared, that includes the following parameters:

- Date, sheet N°, region, province, commune, and neighborhood of gathering information;
- Botanical and vernacular name of the plants;
- Immunological disease treated by plants;
- Parts used: leaves, fruits, aerial parts, roots, seeds, etc;
- The precision of doses (precise, not precise, little or sometimes precise);
- The preparation modes, the administration routes, and the treatment duration;
- The reasons for using medicinal plants (more effective, cheaper, or for the easy acquisition);
- The results of their therapy (good, average or variable).

We have included in our investigation the social profile of the persons interviewed, such as name (if possible), age, sex and profession.

From three hundred informants, one hundred forty interviewees have consented to participate in our investigation. However, some herbalists have declined to participate in this survey preferring preservation of their secret preparation.

2.3 Data Analysis

2.3.1 Fundamental study

Medicinal plants data record were analyzed using these fundamental criteria:

- Coherence and convergence parameters studies: We have selected the coherent plants recognized for its healing effects against the diseases related directly or indirectly to the immune system dysfunction. Although, the coherent information must be at least reported twice in two different locations and cited by different informants [9].
- Botanical identity: All plants were attributed a scientific name. However, we faced the problem of the confusion or the difference of the common name of the plants, such as various vernacular names of same specie or one vernacular name of several species.
- **Diseases:** For each pathology, we proceeded to select all plants used.

- **Parts used:** we have mentioned all parts used of every plants (leaf, stem, root, flower, fruit, or aerial part ...).
- **Preparation mode and administration route:** We specified exactly the mode of the preparation, and the administration route of every remedy. These remedies can be:
- ✓ Internal remedies use: Taken orally;
- ✓ External remedies use: skin applied (powder, poultice).
- Classification of species: the specie plants were classified according to families.

2.3.2 Statistical study

The database software, WinIDAMS version 1.3, was used for data linkage and processing. Regular statistics (mean and percentage) were displayed for the frequency of plants used, plant parts used, preparation and administration modes used and determinate the frequency of medicinal plants used in every region. This software was applied to calculate the prescription of the Moroccan herbs for immune diseases. For executing the program to identify the association rules in our dataset, we chose 0.5% as the minimum support factor and 30% as the minimum confidence level.

3. RESULTS AND DISCUSSION

The restraint information of these investigations is the result of the confrontational approaches:

- In space data, the regionality and the locality,
- In time, the informants discord the same locality and the same regionality [9].

3.1 Medicinal Plant Diversity

This study recorded one hundred thirty (130) plant species used in Moroccan traditional medicine to treat the diseases related directly or indirectly to the immune system disorders. These medicinal plants were distributed among 116 genera and 52 families. Species found are listed in Table 1. Data are ordered alphabetically by botanical families. The vernacular names (local Morocco name), the popular uses, the parts used, the preparation mode, the administration route, the citation region, and the percentage use of each plant are also reported. From used species, 4 (3.07%) are endemic to Morocco, 24

(18.46%) are common weeds, 4 (2.77%) are semi-cultivated and naturalized, and the rest (75.7%) are native to the flora.

The distribution of all species as shown in Table 2 reveals that the largest proportion of medicinal plants (80%) that were collected belong to three families: Asteraceae (19 species, 36.5% of the total uses), followed by Lamiaceae (13 species, 25% of the total uses), and Apiaceae (10 species, 19.23% of the total uses). From all the plants reported in this work, we have remarked that some plants were widely used to treat one disease in four regions. For example, Aristolochia longa, Zygophyllum gaetulum, Berberis hispanica are mostly used for cancer affections. Moreover, the Myristica fragrans, Anabasis aretioides, Ephedra alata, and Pinus sylvestris are used in the Arthritis-rheumatoid diseases (Table 3).

3.2 Parts of Plant Used

Most of the documented species are herbs (67.2%) followed by shrubs (15.1%), trees (10.5%), and climbers (7.2%).

The parts of the plants employed are very different. The most frequently used parts are leaves (25%), seeds (17%), aerial parts (16%), roots (7%), and 5% are flowers and stems (Fig. 2). While, the other parts including bulb, pulp, floral somite, capitulum are less used in comparison with other cited previously. It can be frequently observed that the percentage of plant part mostly used is depending on disease type treated. In cancer, allergy, arthritis-rheumatoid, hepatitis, and infectious diseases, the seeds are the parts most used. However, the leaves represent the important percent in asthma, rheumatism, inflammation, and eczema-psoriasis treatments.

3.3 Preparation Methods

In general remedies based on plants are prepared as decoctions, infusions, macerates, or syrups. In the preparation, plants could be slightly roasted on embers, toasted in pans, burnt on fire, or ground. Indeed, the decoction (29%) and infusion (29%) preparations in this study are the frequently used methods (Fig. 3) followed by the powder preparation (20%). At last, poultice, tea, lotion, maceration, and cigarette consist on the less used methods (Fig. 3). Sometimes, the plants preparations were added with oil, sugar or honey.

Scientific name	Vernacular names	Parts used	Preparation modes	Administration routes	Popular use	Citation areas (% of use)
Adiantaceae						. ,
Adiantum capillus- veneris L.	Qezbûr I-ma	aerial part	Infusion	Oral	Asthma, Infections.	TT (25%)
Apiaceae						
Ammi majus L.	Atrilal/trilan/tlilan	Seed	Powder	Oral	Cancer, Asthma, Eczema & Psoriasis.	FB (11%), MTH (7%)
				Poultice	Cancer.	
<i>Ammi visnaga</i> (L.) Lam.	Bechnikha/Tabechnikht/Khella	Seed	Decoction	Oral	Asthma.	MT (36%), FB (10%), MTH (6%).
					Infections.	FB (27%)
Ammodaucus leucotrichus Coss, & Dur,	Kemmoun sofi/ Kemmount bousofa	Seed	Decoction	Oral	Asthma, Arthritis-rheumatoid.	MT (14%)
Apium graveolens L.	krafese	Seed	Infusion/Powder	Oral	Arthritis-rheumatoid, Rheumatism, Asthma.	FB (2%), MT (13%)
Carum carvi L.	karwiya	Seed	Decoction	Oral	Cancer, Allergy, Infections.	TT (7%), MTH (19%)
Foeniculum dulce DC ./ Foeniculum vulgare Mill.	Nâfea/Nâfea fechtali	Seed	Decoction	Oral	Allergy, Asthma, Infections.	FB (23%), TT (11%)
Heracleum sphondylium L.	Awli, chabt	Fruit	Decoction	Oral	Infections.	FB (10%)
<i>Petroselinum sativum</i> Hoffm.	Mâadnous	Aerial part	Decoction	Oral	Allergy, Asthma, Infections.	MTH (17%), MT (8%)
Pimpinella anisum L.	Habbat hlâwa	Seed	Decoction/ Infusion	Oral	Allergy, Asthma, Infection.	TT (3%), MTH (34%), FB (10%)
Smyrnium olusatrum L.	l-heyyâr	Fruit	Powder	Ointment	Arthritis-rheumatoid.	MT (10%)
Apocynaceae	••					
Nerium oleander L.	Defla/Alili	Leaf	Powder Infusion	Ointment E.U.	Asthma. Cancer.	MT (2%), FB (14%)

Table 1. List of medicinal plants used in traditional medicine to treat some immune diseases in: Tanger-Tetouan, Fez-Boulmane, Meknes-Tafilalt, Merrakach-Tensift-Al Haouz regions, Morocco

Scientific name	Vernacular names	Parts used	Preparation modes	Administration routes	Popular use	Citation areas (% of use)
Aristolochiaceae						
Aristolochia longa Desf.	Bereztom, jtat-lehmîr-lberri, ajrarakh	Root	Powder Decoction	Ointment Oral	Eczema & Psoriasis. Asthma, Cancer.	FB (3%) FB (57%), MTH (69%)
Asclepiadaceae						
<i>Calotropis procera</i> (Ait.) R. Br.	Turzat/Tawarzat	Leaf	Decoction	Poultice	Eczema & Psoriasis.	TT (5%), MTH (18%), FB (2%), MT (7%)
Asteraceae						
<i>Achillea leptophylla</i> M. Bieb.	Shwihiya/ Kort	Aerial part	Infusion	Oral	Inflammation, Allergy, Cancer.	FB (13%)
Achillea millefolium L.	Akilya/ Richiya	Flower/Leaf	Decoction	Oral	Inflammation, Allergy, Cancer	TT (14%).
			Essential oil	Ointment	Rheumatism.	FB (1%).
Anacyclus pyrethrum (L.) Link	Tigentast, igentas, gentûs, ûd el âttas.	Root	Decoction	Oral	Cancer, Asthma.	MT (4%), FB (10%)
Andryala pinnatifida Ait.	El-alk	Resin	Теа	Oral	Asthma.	MT (1.96%), MTH (3.75%)
Anthemis nobilis L.	Babounje/rûmi	Aerial part	Infusion	Oral	Rheumatism, Hepatitis, Asthma.	MT (12.84%)
Arctium lappa L.	Araktyun	Root	Powder	Oral	Cancer, Inflammation, Rheumatism. Eczema & Psoriasis, Arthritis- rheumatoid.	FB (2.22%), MTH (11.44%), TT (6%)
Artemisia absinthium L.	Chiba	Aerial part	Infusion	Oral	Hepatitis.	TT (1.67%),
					- P	
			Powder	Ointment	Eczema & Psoriasis.	MT (3%)
Artemisia hera-alba Asso.	chih	Aerial part	Infusion	Support Oral	Uterine cancer. Allergy, Asthma, Eczema	TT (2%) FB (8.3%)
Atractylis gummifera L.	Edad	Root	Decoction	Poultice	Eczema & Psoriasis.	FB (0.67%), MTH (5%)
Bellis perennis L.	Ghedala/ Zhar rabi'ae	Flower/Leaf	Infusion	Oral	Asthma, Rheumatism, Inflammation.	MTH (12%),

Scientific name	Vernacular names	Parts used	Preparation modes	Administration routes	Popular use	Citation areas (% of use)
			Essential oil	Ointment	Eczema & Psoriasis.	FB (3.67%)
Calendula officinalis L.	Ahmar er-ras	Flower	Infusion	Oral	Stomach and intestine cancer	MTH (15.47%)
Carduus marianus L.	Shukt jmal/kharshuf jabli	Seed	Decoction	Oral	Hepatitis, Liver cancer	FB (1.67%), TT (9%)
<i>Chamomilla recutita</i> (L.) Rauschert	Babunj	floral Button	Powder	Oral	Allergy, Inflammation,	FB (13%).
				Ointment	Eczema, Asthma, Rheumatism	MT (5%)
Chrysanthemum morifolium Ramat.	Okhowan/Babunj Ibaldi	floral Button / Leaf	Infusion	Oral	Rheumatism, Inflammation, Arthritis-rheumatoid, Infections.	FB (1%)
Inula viscosa (L.) Aiton	Terrahla	Root	Decoction	Oral	Allergy, Asthma, Inflammation.	FB (4.3%), MTH (2%)
<i>Matricaria chamomilla</i> L.	Babounje al-hamar	Fruit	Decoction/infusion	Oral	Hepatitis , immune system depression	MT (4%), MTH (1.8%), TT (7.67%).
				Ointment	Eczema & Psoriasis.	FB (2%), TT (1%)
Onopordon macracanthum	Chubrak	Fruit/ Leaf	Powder	Oral	Cancer.	MT (0.96%), TT (8%)
Schousb.				Ointment	Eczema & Psoriasis.	
Silybum marianum (L.) Gaertn.	Suk ez-zerwal/Bu-zerwal	Aerial part	Infusion	Oral	Hepatitis.	MTH (3.8%).
<i>Taraxacum officinale</i> (L.) Weber ex F.H.	Hundoba el-bariya	Leaf	Powder	Oral	Hepatitis	TT (1%). FB (9%).
Wigg.		Root		Oral	Cancer.	MTH (8.7%)
		Sap		Ointment	Eczema & Psoriasis.	
Berberidaceae						
<i>Berberis hispanica</i> Boiss. &Reut.	Arris	Stem bark	Infusion	Oral	Cancer.	FB (38%).
				Ointment	Eczema & Psoriasis.	FB (11%).
Betulaceae						TT (T 0()
Betula alba L.	Batoula	Leaf /Bark	Infusion/ Maceration	Oral	Rheumatism.	TT (7%)

Scientific name	Vernacular names	Parts used	Preparation modes	Administration routes	Popular use	Citation areas (% of use)
			Essential oil	Ointment	Eczema & Psoriasis.	
Borraginaceae						
Borago officinalis L.	Al-hurraycha/lisân at-tûr	Aerial part /Seed	Essential oil	Ointment	Rheumatism, Eczema.	MTH (3%).
Brassicaceae						
Lepidium sativum L.	Hebb rchad/l-harf	Seed	Powder / Infusion	Oral	Asthma, Allergy, Hepatitis , Rheumatism, Infections.	MT (8%), FB (3%), TT (16%).
Capsella bursa- pastoris (L.) Medik.	Kiss raâe	Aerial part	Infusion	Oral	Asthma, Eczema & Psoriasis, Hepatitis, Infections, Inflammation.	MT (11.5%), FB (6%),
Burseraceae						
Boswellia Carterii Bridw.	Luban/Luban dakar	Resin	Infusion	Oral	Inflammation, Arthritis- rheumatoid, Asthma.	FB (15%)
Commiphora molmol	Murr hijazi/Murr mekka	Resin	Powder	Oral	Inflammation, Cancer.	MTH (3%)
Cactaceae						× /
<i>Opuntia ficus- indica</i> (L.) Mill.	Karmouss, hendi	Bat	-	Poultice	Eczema & Psoriasis.	MT (13%)
Caprifoliaceae						
Sambucus nigra L.	Khaman/ Balman	Flower	Infusion/Decoction	Oral	Inflammation, Asthma.	TT (28.5%)
		Fruit			Rheumatism.	
Caryophyllaceae						
Herniaria fontanesii J.Gay, ./ H. hirsuta L.	Herrast Lehjer/Dâyfa	Aerial part	-	Poultice	Eczema & Psoriasis.	TT (17%), FB (22%)
Saponaria vaccaria L.	Tighihgist, saboun el-fqar	Root/ Aerial part	Decoction/Infusion	Oral	Asthma, Rheumatism, Eczema & Psoriasis.	FB (27%), MTH (14%)
Chenopodiaceae		•				· /
Anabasis aretioides* Coss. & Dur.	Chou-fleur de Bou Hamama/ Sella/ chajra li ma ydihach rih	Aerial part	Powder	Oral	Arthritis-rheumatoid, Rheumatism.	MTH (30%), MT (14%)
Bêta vulgaris L.	L-barba	Fruit	Теа	Oral	Immune system depression, Cancer.	FB (10%)

Scientific name	Vernacular names	Parts used	Preparation modes	Administration routes	Popular use	Citation areas (% of use)
Chenopodium ambrosioides L.	Mkhinza	Aerial Part/ Capitulum	Теа	Oral	Asthma, Hepatitis	TT (8.5%)
Combretaceae						
<i>Terminalia chebula</i> Retz.	Hlilaj asfar/ Hlilaj aswad	Fruit	Powder	Oral	Hepatitis, Immune system depression.	MTH (20.5%), FB (11%).
Convolvulaceae						
Convolvluus arvensis L.	Luwaya/ Tarbouch la'grabe	Leaf/ Root	Infusion	Oral	Asthma.	TT (9%)
Cucurbitaceae						
Citrullus lanatus	L –handal/Hdaj	Fruit	Maceration	Oral	Arthritis-rheumatoid,	TT (16.5%),
(Thunb.) Matsum. & Nakai				Poultice	Infections. Rheumatism, Eczema &	MT (11%),
•					Psoriasis.	FB (7%).
Cupressaceae Cupressus	Siru/Blinz-azal	Leaf	Powder	Oral	Rheumatism.	MT (22%)
Sempervirens L.	Silu/Dilliz-azai	Leai	Fowder	Orai		IVI I (2276)
				Ointment	Eczema & Psoriasis.	
Juniperus oxycedrus L.	Taqqa/L-âarâar	Leaf	Powder	Poultice	Eczema.	MT (2%)
Juniperus phoenicea L.	Lâarâar/Adeghmam	Leaf /Fruit	Tea/Powder	Oral	Asthma, Hepatitis, Rheumatism	FB (1%), TT (9.5%)
			Decoction	Poultice	Eczema & Psoriasis, Infections.	TT (5.5%)
Dipsacaceae						
Dipsacus fullonum L.	Macht raâi	Root	Dyeing	Ointment	Eczema & Psoriasis.	FB (2.5%)
Ephedraceae						
<i>Ephedra alata</i> Decne	Amater	Stem	Decoction	Oral	Asthma.	MTH (13.5%)
				Ointment	Arthritis-rheumatoid.	TT (23%)
EUPHORBIACEAE						
Euphorbia falcata L.	Hayat nofous	Aerial part	Decoction	Oral	Infections.	MT (1%)
Ricinus communis L.	kharwaa	Leaf/Flower	Decoction	Oral	Rheumatism, Arthritis- rheumatoid.	FB (10%)

Scientific name	Vernacular names	Parts used	Preparation modes	Administration routes	Popular use	Citation areas (% of use)
Fabaceae						
Acacia raddiana Savi.	Talh/tifizzit/agerger	Resin	infusion	Oral	Asthma.	MT (8%)
			Lotion	E.U.	Eczema.	
Astragalus sesameus L.	Hchicht Ikanfud	Root	Decoction	Oral	Immune system depression.	TT (7%)
Cassia senna L.	Sanna-hram, sanna-mekkâ	Leaf /Bay/ Bud.	Powder/Decoction/ Infusion	Oral	Asthma, Cancer, Hepatitis, Rheumatism.	FB (28%), MTH (10%), TT (17%).
Ceratonia siliqua L.	Kharoub ,tikidit, sligwa	Fruit	Теа	Oral	Rheumatism.	FB (16.5%)
Glycyrrhiza glabra L.	Arq'souss	Aerial part	Powder	Oral	Allergy, Asthma.	MTH (6%)
Lupinus albus L.	Qarmaz	Seed	Powder	Oral	Hepatitis.	FB (21%)
Ononis natrix L.	Afezzaz/Afezdad	Root	Decoction	Oral	Arthritis-rheumatoid.	MTH (12%)
Trigonelle foenum- graecum L.	Halba haīla	Seed	Powder	Oral	Cancer.	MTH (5%), TT (9.5%)
Gentanaceae						
<i>Erythraea Centaurium</i> (L.) Pers.	Qasat el-haya	Stem	Decoction	Oral	Hepatitis, Asthma, Rheumatism.	TT (5%), MT (11%),
			Dyeing	Ointment	Eczema & Psoriasis.	MTH (14.5%)
Geraniaceae						
Geranium Robertianum L.	Jantina	Aerial part	Infusion	Oral	Rheumatism, Cancer.	FB (24.8%), MT (12.7%),
				Poultice	Eczema & Psoriasis.	FB (4.9%)
Globulariaceae						
Globularia alypum L.	Âin lerneb/Taselgha	Leaf	Decoction	Oral/E.U.	Skin cancer.	MT (7.5%), MTH (3%)
I Iliciaceae						
Illicium verum Hook.f. Iridaceae	badīāna	Fruit	Теа	Oral	Hepatitis, Asthma.	TT (9.73%).
Crocus sativus L.	Zâafran	Stigma	Infusion	Oral	Rheumatism, Allergy. Asthma, Infections.	MT (11%), TT (6.5%)

Scientific name	Vernacular names	Parts used	Preparation modes	Administration routes	Popular use	Citation areas (% of use)
Juncaceae						(111)
Juncus acutus L.	Ssmar/Azlaf	Root	Decoction	Oral	Infections.	MT (9%)
Lamiaceae						
<i>Ajuga iva</i> (L.) Schreb.	Touf-Telba/Chendgoura	Aerial part	Decoction/Powder	Oral	Rheumatism, Allergy, cancer.	FB (14%), MTH (3%)
Lavandula angustifolia Mill.	Khzama fassiya	Flower	Decoction	Oral	Asthma.	FB (2%),
		Floral somite	Infusion		Hepatitis.	MTH (5%)
Lavandula	Taymerza/lekhzama	Aerial part	Decoction	Oral	Hepatitis, Infections.	TT (13.1%),
coronopifolia Poiret			Tea	Ointment	Eczema & Psoriasis.	MTH (8%). FB (4%), TT (10%), MTH (3.8%).
Lavandula stoechas L.	Halhal	Leaf/Stem	Decoction	Oral	Rheumatism, Asthma.	MTH (1.7%)
Lavondula multifida L.	Kohîla	Aerial part	Decoction/Powder	E.U.	Infections.	FB (3%)
Marrubium vulgare L.	Merrîwa/Merriout/Ifzi/	Aerial part	Decoction	Oral	Rheumatism, internal cancer.	FB (1.9%),
		Aerial part /Leaf	Tea/Powder	Poultice	Skin cancer.	TT (31%),
				Oral	Hepatitis.	MT (6%), MTH (1%), FB (3%),
			Cigarette	Smoke/Oral	Asthma.	FB (12%), MT (4.8%)
Melissa officinalis L.	Hbaq trunjani/Hbaq barbari	Leaf/Seed	Infusion	Oral	Asthma.	FB (1%)
Ocimum basilicum L.	Lahbaq	Aerial part	Decoction/Tea	Oral	Asthma.	FB (5.9%)
<i>Origanum compactum</i> Benth.	Zaatar/Sahtar/Zaatar tadlawi	Leaf	Infusion	Oral	Inflammation.	FB (12%), MT (7%), MTH (3.6%)
Origanum vulgare L.	Zaatar/Star/Azwi	Aerial part	Infusion/Decoction	Oral	Allergy, Asthma, Cancer.	TT (4.3%), MT (10%), FB (15.9%),

Scientific name	Vernacular names	Parts used	Preparation modes	Administration routes	Popular use	Citation areas (% of use)
				E.U.	Eczema & Psoriasis.	MT (22%)
Rosmarinus officinalis L.	Âzir/Yazir/Iklil al-jabal/Barkala	Leaf	Infusion	Oral	Allergy, Asthma, Cancer, Infections, Immune system depression.	FB (11.7%), MT (6.8%), MTH (2%), TT (4.3%).
			Essential oil	E.U.	Eczema & Psoriasis.	FB (8.3%). MTH (5.2%).
				Ointment	Rheumatism.	(/
Salvia officinalis L.	Salma/Salmiya/Naâma	Leaf	Infusion/Tea	Oral	Asthma, Inflammation.	MTH (4%).
			Cigarette	Smoke	Asthma.	FB (8%), MT (1.2%).
Thymus vulgaris L.	Zaitra	Leaf /Stem	Decoction/Tea	Oral	Asthma, Allergy, Arthritis- rheumatoid, Immune system depression.	MT (16%), FB (18.6%), MTH (3.7%), TT (11%).
		Leaf	Cigarette	Smoke	Asthma	MT (6.3%).
Lauraceae						
Cinnamomum camphora (L.) Presl.	Kafur	Leaf	Cigarette	Smoke	Asthma, Allergy.	FB (13.2%),
			Essential oil	Ointment	Rheumatism, Eczema & Psoriasis.	TT (5.33%)
<i>Cinnamomum cassia</i> Presl.	L-Qarfa	Bark	Powder	Oral	Infections,	FB (12.4%)
<i>Cinnamomum verum</i> Presl.	Dar syni	Bark	Essential oil	Oral	Immune system depression.	FB (7.4%), MT (3%)
Laurus nobilis L.	Warqa musa/ Er-rand	Leaf	Decoction/Infusion	Oral	Cancer.	FB (5%), MTH (2.15%)
Liliaceae						(=
Allium cepa L.	Basla/Azlim	Bulb	Lotion	E.U.	Inflammation, Rheumatism.	FB (1.67%), MT (3%).
				Oral	Rheumatism.	MT (8%).

Uriginea maritima (L.) Bsel I-Baker Baker Einaceae Linum usitatissimum L. Zarrait Lythraceae Einaceae Lawsonia inermis L. L-henr Punica granatum L. Ramm Myristicaceae Bsibisa	Sibr/Siber far/ Bsel I-ansal t al-kettan/bzar I-kettan na/henné	Pulp Bulb Seed Bark	- Lotion Boiled Powder	Oral Ointment Poultice Oral Poultice	Immune system depression. Rheumatism, Arthritis- rheumatoid. Hepatitis Allergy, Asthma, Arthritis- rheumatoid, Infections, Breast and uterus cancer.	MT (3.54%), TT (10.3%), FB (14.2%) MTH (6.2%), MT (1%) TT (13%)
Baker Linaceae Linum usitatissimum L. Zarrait Lythraceae Lawsonia inermis L. L-henr Punica granatum L. Ramm Myristicaceae	t al-kettan/bzar l-kettan	Seed	Boiled	Poultice Oral	rheumatoid. Hepatitis Allergy, Asthma, Arthritis- rheumatoid, Infections, Breast	MTH (6.2%), MT (1%)
Baker Linaceae Linum usitatissimum L. Zarrait Lythraceae Lawsonia inermis L. L-henr Punica granatum L. Ramm Myristicaceae Myristica fragrans Bsibisa	t al-kettan/bzar l-kettan	Seed	Boiled	Poultice Oral	Hepatitis Allergy, Asthma, Arthritis- rheumatoid, Infections, Breast	MTH (6.2%), MT (1%)
Baker Linaceae Linum usitatissimum L. Zarrait Lythraceae Lawsonia inermis L. L-henr Punica granatum L. Ramm Myristicaceae Myristica fragrans Bsibisa	t al-kettan/bzar l-kettan	Seed		Oral	Allergy, Asthma, Arthritis- rheumatoid, Infections, Breast	MT (1%)
Linum usitatissimum L. Zarrait Lythraceae Lawsonia inermis L. L-henr Punica granatum L. Ramm Myristicaceae Bsibisa			Powder		rheumatoid, Infections, Breast	TT (13%)
LythraceaeLawsonia inermis L.Lawsonia inermis L.Lawsonia inermis L.Punica granatum L.RammMyristicaceaeMyristica fragransBsibisa			Powder		rheumatoid, Infections, Breast	TT (13%)
Lawsonia inermis L.L-henrPunica granatum L.RammMyristicaceaeMyristica fragransBsibisa	na/henné	Pork		Poultice		
Lawsonia inermis L.L-henrPunica granatum L.RammMyristicaceaeMyristica fragransBsibisa	na/henné	Pork			Inflammation.	FB (6.4%)
Punica granatum L.RammMyristicaceaeBibisaMyristica fragransBsibisa	na/henné	Pork				
Myristicaceae Myristica fragrans Bsibisa		Dark	Decoction	Oral	Hepatitis.	MT (2%).
Myristicaceae Myristica fragrans Bsibisa		Leaf		Poultice	Eczema & Psoriasis	FB (4%), TT (3%)
Myristica fragrans Bsibisa	nan	Pericarp	Powder	Poultice	Eczema & Psoriasis.	FB (4.66%)
,		•				
	а	Pericarp	Powder	Oral	Arthritis-rheumatoid., Infections, Cancer. Eczema.	FB (21%)
			Essential oil	Poultice	Rheumatism.	FB (9%), MT (0.67%)
				Ointment		MT (20%)
Myrtaceae						
<i>Eucalyptus globulus</i> kalitus Labill.	3	Leaf/Fruit	Cigarette	Smoke	Asthma.	TT (5.89%), FB (11.76%)
Myrtus communis L. Rihane	е	Leaf	Infusion	Oral	Hepatitis.	FB (6.37%)
Pimenta officinalis Lindl. Nwewe	era	Bay	Powder	Oral	Infections.	MTH (17.65%)
Papaveraceae						· · · · · ·
Fumaria officinalis L. Bouqo assabî	oul îya/ïjujer/dbâyba	Aerial part	Infusion	Ointment	Eczema & Psoriasis.	FB (2%)

Scientific name	Vernacular names	Parts used	Preparation modes	Administration routes	Popular use	Citation areas (% of use)
Pinus halepensis Mill.	Tayda	Leaf/Bark	Decoction	Oral	Infections.	MT (8%)
				Ointment	Eczema.	MTH (3.64%)
Pinus sylvestris L.	Sanawbar	Leaf	Infusion	Oral	Arthritis-rheumatoid, Rheumatism.	FB (22%- 35.1%)
			Essential oil		Asthma.	
Piperaceae						
Piper cubeba L.	Al'kabar	Seed	Powder	Oral	Infections, cancer.	FB (13.2%)
Plantaginaceae						
Plantago akkensis* (Coss.) Murb.	Talma/I-yelma	Seed/Leaf	Infusion	Oral	Asthma, Hepatitis.	MT (23%)
Poaceae						
Cymbopogon schoenanthus (L.) Spreng	Tben mekkâ/ Toudmas	Stem	Теа	Oral/ Ointment	Arthritis-rheumatoid.	TT (5.89%)
Hordeum vulgare L.	Chair	Seed	Boiled/Tea	Oral	Allergy, Hepatitis.	TT (0.67%), MTH (1%).
R anunculaceae						
	Sanûj/haba saoudae	Seed	Powder	Oral	Allergy, Arthritis-rheumatoid, Cancer, Infections, Hepatitis, Immune system depression.	FB (1%), MT (3.22%), MTH (6%), TT (9.67%).
			Essential oil	Ointment	Rheumatism, Eczema & Psoriasis.	MTH (11%)
				Inhalation	Asthma.	TT (7.98%).
Rhamnaceae						
Ziziphus jujube Mill.	Nnbeg/Ssdra	Fruit	Decoction	Oral	Hepatitis, Immune system depression.	TT (15%)
Rosaceae					•	
Prunus armeniaca L.	meshmash	Bark Seed	Decoction Powder	Oral	Inflammation. Asthma.	MTH (3%) TT (1%)
Prunus avium (L.) L.	Hab el-mluk	Stem	Powder	Oral	Arthritis-rheumatoid.	MT (2.76%)
· /						, /

Scientific name	Vernacular names	Parts used	Preparation modes	Administration routes	Popular use	Citation areas (% of use)
Rubiaceae						· · · ·
Rubia tinctorum L.	Fowa/tarubiya	Root	Infusion	Oral	Arthritis-rheumatoid, Hepatitis, Infections, Pancreatic cancer.	MTH (10%), MT (1%), FB (5.3%)
Rutaceae						
Citrus aurantium L.	Hammed I-beldi	Fruit	Lotion	Oral	Immune system depression	TT (1.86%).
Ruta graveolens L.	Rûta/ Mrijjô	Leaf	Decoction	Oral	Rheumatism.	MT (1.76%), MTH (5%)
Ruta chalepensis L.	L-fijel	Aerial part	Tea	Oral	Hepatitis.	MTH (7%)
,			Oleate	Ointment	Arthritis-rheumatoid, Rheumatism.	FB (0.67%), MTH (4%).
		Floral somite	Decoction	E.U.	Skin cancer.	TT (5.45%)
Salicaceae						
Salix alba L.	Mmu-swalaf/Bu-swalaf	Bark/Leaf/ floral Button	Infusion/Decoction/Powder	Oral	Rheumatism, Eczema & Psoriasis, Inflammation.	FB (4%)
Populus nigra L.	Sefsaf	Bark	Powder	Ointment	Arthritis-rheumatoid, Rheumatism.	MTH (1%)
Smilaceae						
Smilax aspera L.	Ushba rumiya/Luwaya	Root	Lotion	Oral	Inflammation, Eczema & Psoriasis, Immune system depression, Rheumatism.	MT (9%), TT (13%), FB (2.67%),
Solanaceae						
Atropa belladonna L.	Zbîb lydour	Leaf	Infusion	Oral	Cancer.	MT (22%)
Datura stramonium L.	Chdaq jmel/Tabourziget/ Tabourzizt.	Leaf/Flower Leaf/Seed	Cigarette	Smoke Poultice	Asthma. Rheumatism.	FB (8.97%) MT (7.89%)
Hyoscyamus niger L.	Sikran/Gengit	-	-	-	Allergy, Eczema & Psoriasis.	MTH (2%)
Solanum nigrum L.	Bouknina/Adil ouchen/Âneb Eddib	Stem	Powder Tea	E.U. Oral	Eczema& Psoriasis. Hepatitis.	FB (12.9%)
<i>Withania adpressa</i> (Coss.) Batt.	Lbayda/lirremt/Hjijiou	Leaf	Decoction	Oral	Cancer, Hepatitis, Rheumatism, Inflammation.	MTH (17%), MT (7.6%)

Scientific name	Vernacular names	Parts used	Preparation modes	Administration routes	Popular use	Citation areas (% of use)
Tamaricaceae						<i>,</i>
<i>Tamarix getula</i> Batt.	Takawat/Tikiout	Aerial part	Decoction	Oral Ointment	Asthma. Skin cancer.	FB (0.67%) MTH (3.9%)
Tiliaceae						
Tilia silvestris Desf.	Zayzafun	Flower	Infusion	Oral	Allergy, Hepatitis, Infections.	TT (1.8%), FB (4.2%)
Urticaceae						
Urtica dioica L.	L-hurriga/Timezrit	Seed	-	Poultice	Cancer.	TT (7%), FB (11.4%)
		Leaf	Maceration	Oral Ointment	Asthma, Rheumatism. Eczema & Psoriasis.	MT (6%) FB (1%)
Zingiberaceae						× /
Amomum grana- paradisi L.	Gouza sahrawiya	Leaf	Infusion	Oral	Arthritis-rheumatoid, Infections.	TT (5.2%)
Elletaria cardamomum L.	Qaâqolla	Seed	Infusion/Tea	Oral	Asthma, Arthritis-rheumatoid, Cancer, Infections.	FB (7%), MT (3.9%)
Zygophyllaceae						
Nitraria Schoberi	l-gerzîm/âgerzîm	Leaf	-	Poultice	Eczema & Psoriasis.	FB (1%)
Peganum harmala L.	L'Harmel	Seed/Leaf	Decoction	Ointment	Rheumatism, Hepatitis.	MTH (1%), TT (2.76%)
<i>Tetraena gaetula</i> (Emb. & Maire) Beier & Thulin	L'âagaya	Aerial part	Infusion/Decoction	Oral	Cancer.	MT (49%)

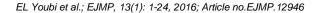
Regions: Tanger-Tetouan (TT), Fez-Boulemane (FB), Meknes-Tafilalet (MT), Marrakech-Tensift-Al Haouz (MTH). *: Endemic plants in Morocco. E.U: Externe usage

Family	Number of species	% of uses
Apiaceae	10	19.3
Asteraceae	19	36.5
Brassicaceae	2	3.84
Burseraceae	2	3.84
Caryophyllaceae	4	7.69
Chenopodiaceae	4	7.69
Cucurbitaceae	5	9.61
Euphorbaceae	2	3.84
Fabaceae	5	9.61
Lamiaceae	13	25
Lauraceae	6	12
Myrtaceae	3	5.77
Pinaceae	2	3.84
Poaceae	2	3.84
Punicaceae	2	3.84
Rosaceae	2	3.84
Rutaceae	6	12
Solanaceae	5	9.61
Zingiberaceae	2	3.84
Zygophyllaceae	3	5.77
Adiantaceae, Apocynaceae, Aristolochiaceae, Asclepiadaceae,	1	1.93
Berberidaceae, Betulaceae, Borraginaceae, Cactaceae, Caprifoliaceae,		
Convolvulaceae, Dipsacaceae, Ephedraceae, Fumariaceae,		
Gentanaceae, Geraniaceae, Globulariaceae, Iridaceae, Juncaceae,		
Liliaceae, Linaceae, Lythraceae, Magnoliaceae, Mimosaceae,		
Myristicaceae, Piperaceae, Plantaginaceae, Rhamnaceae, Rubiaceae,		
Smilaceae, Tamaricaceae, Tiliaceae, Urticaceae.		

Table 2. The classification families based on the species numbers cited

Table 3. The most used plants for each disease

Pathology	The most used plants	Number of species uses	% of uses	
Allergy	Achillea leptophylla, Foeniculum vulgare, Petroselinum sativum, Thymus vulgaris, Achillea millefollium, Ajuga iva.	21	16%	
Arthritis-rheumatoid	Myristica fragrans, Anabasis aretioides, Ephedra alata, Pinus sylvestris, citrulus colcynthis, Boswellia Carterii.	23	18%	
Asthma	Aristolochia longa, Pinus sylvestris, Pimpinella anisum, Sambucus nigra, Cassia senna, Saponaria vaccaria.	52	40%	
Cancer	Aristolochia longa, Zygophyllum gaetulum, Berberis hispanica, Marribium vulgaris, Myristica fragrans.	36	28%	
Eczema & psoriasis	Ammi majus, Cupressus sempervirens, Origanum vulgare, Saponaria vaccaria, Herniaria fontanesii, Erythraea Centaurium.	41	31%	
Hepatitis	Cassia senna, Plantago akkensis, Lupinus albus, Terminalia chebuta, Withania adpressa, Zizuphus jujuba.	26	20%	
Immune system depression	Zizuphus jujuba, Smilax aspera, Terminalia chebula, Thymus vulgaris, Bêta vulgaris, Nigella sativa.	12	9%	
Infections	Myristica fragrans, Ammi visnaga, Adiantum capillus, Carum carvi, Pimenta officicinalis, Lepidium sativum.	28	22%	
Inflammation	Sambucus nigra, Achillea leptophylla, Boswellia carterii, Achillea millefolium, Chamomilla recutita, Bellis perennis.	17	13%	
Rheumatism	Sambucus nigra, Saponaria vaccaria, Geranium robertianum, Cupressus sempervirens, Pinus sylvestris, Myristica fragrans.	42	32%	



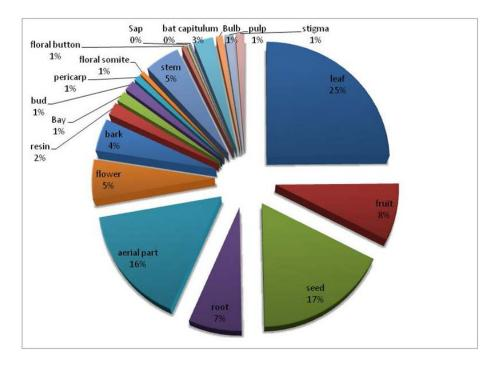


Fig. 2. The distribution of the medicinal plants parts percentages used in Morocco

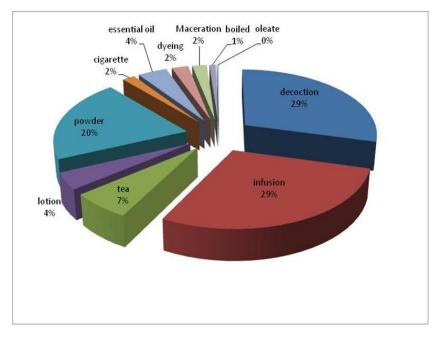


Fig. 3. The distribution of the medicinal plants preparation modes percentages

3.4 Administration Modes

In comparison with the external administration route, the internal route has the administration mode commonly used. Indeed, these administration modes are used according to disease type treated. Thus, in ten diseases studied we have observed that oral ingestion is the administration route mostly used (76%), followed by ointment (13%) (Fig. 4). In fact, the oral ingestion is frequently reported in cancer, asthma, rheumatism, rheumatoid-arthritis, inflammation, immune system depression and hepatitis treatment (60-80%). While, the ointment and poultice modes are highly used on eczema and psoriasis (10-17%).

3.5 The Percentage of Use of Plant in Each Region

Indeed, the percentage of use of medicinal plants is approximately similar in four regions FB (33%), MT (24%), TT (23%), and MTH (20%) (Fig. 5). This reflects that the Moroccan population use plant medication in all conditions, regardless the disease type treated. However, in these regions, we remarked an important difference between plant method and species used in a given pathology (Table 1). For example, the numbers of species listed for asthma were higher in MT region, while, in the FB region most species were cited for cancer (Fig. 6). This observation may be related to the proportion of diseases recorded in each region.

3.6 Adverse Effects of Medicinal Plants

In this study, we have remarked the use of some plants known by their toxicity [17,18]. The main ones are; Nerium oleander, Aristolochia longa, Atractylis gummifera, Datura stramonium, Citrullus colocynthis, Cinnamomum camphora, Uriginea maritime, Piper cubeba, Nigella sativa, Atropa belladona (L), Datura stramonium, and Tamarix getula, Peganum harmala (Table 4). Some of these plants are used in the treatment of cancer, asthma, allergy, arthritis-rheumatoid, infectious rheumatism.

diseases and immune system depression (Table 1). Despite their toxic nature, these plants are often administered orally. Few prescribers / users are aware of the plant toxicity.

In all cases that had been studied, patients who didn't take any precautions did not suffer any adverse consequences. This later can be explained by the mode of the plant preparation and by the short treatment duration.

Table 4. The toxic plants and their percentage of use

Toxic plants	% of use
Aristolochia longa	86%
Atractylis gummifera	5.67%
Atropa belladona	22%
Cinnamomum camphora	18.5%
Citrullus colocynthis	34.5%
Datura stramonium	17%
Datura stramonium	16%
Nerium oleander	16.5%
Nigella sativa	21%
Peganum harmala	4%
Piper cubeba	13.2%
Tamarix getula	4.5%
Uriginea maritime	7.2%

A comparison was done with the literature dealing with folk medicine in other parts of Morocco [18-22] indicates that there are many plants in commune which are toxic in nature and are usually used in traditional folk medicine. Moreover, the possible interaction problem between plant remedies and conventional medication can occur in patients who continue to take those therapies at the same time.

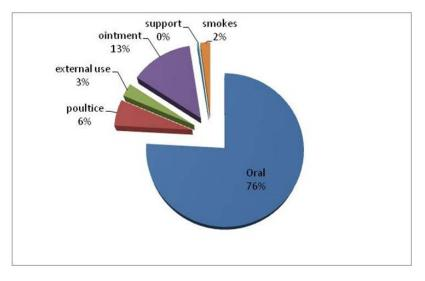


Fig. 4. The percentage of medicinal plants administration modes

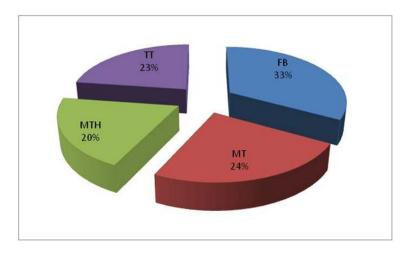


Fig. 5. Percents of the medicinal plant used in four regions of Morocco *TT: Tanger-Tetouan region, MTH: Marrakech-Tensift Al Haouz region, MT: Meknes-Tafilalet region, FB: Fez-*

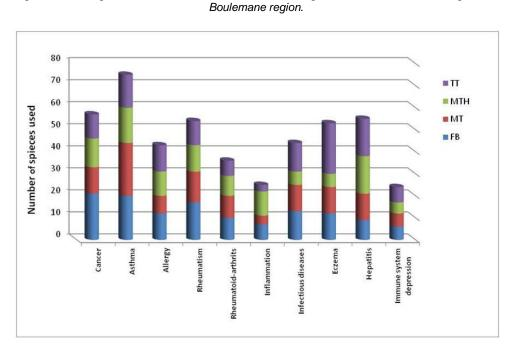


Fig. 6. The number of plant species used view to regions cited in terms of the category of diseases treated

TT: Tanger-Tetouan region, MTH: Marrakech-Tensift Al Haouz region, MT: Meknes-Tafilalet region, FB: Fez-Boulemane region

3.7 Preparations Remedies Identified

As shown in Table 5, in this survey we have identified some recipes used in the treatment of cancer, asthma, hepatitis, psoriasis, eczema and rheumatism. As indicated by some herbalists, the therapeutic effects of these recipes are due mainly to synergistic effects of medicinal plants used in the preparation. Indeed, the duration of treatment is usually long varying from one week to six months.

Many patients confirmed the effectiveness of treatment especially in the case of rheumatism, eczema, hpatitis and asthma. While some of them reported the occurrence of some adverse reactions during the treatment.

Table 5. Some used recipe identified in ethnopharmacology study to treat many immune diseases

Diseases		Recipe	Preparation modes	Administration routes	Treatment duration	% of Use
Cancer	1	Allium cepa + Quercus rotundifolia+Honey	Powder	Oral	Four months	12
	2	Allium cepa + Urtica dioica	Juice	Oral	Two months	3
	3	Allium cepa + Urtica dioica + Lowsania Henna	Powder	Poultice	Four months	4.5
	4	Trigonella foenum graecum (1) + Lycopoduim clavatum (2) + Allium cepa (3)	(1 and 2) Powder+(3) Juice	Poultice	To the vanishing	7
	5	Ammi majus (1) + Nigella sativa (2) + Honey	(1) Decoction+ (2) oil essence	Oral	Six months	32
Asthma	1	Linum usitatissimum (1) +Uriginea maritima (2) + Honey	(1) Powder+(2) Grilled	Oral	One month	25
	2	Pistacia lentiscus (L) +Nigella sativa+ Foeniculum vulgare	Powder	Oral	One month	18
Hepatitis A	1	Chelidonium majus+punica granatum	Decoction	Oral	Five months	13
	2	Ribes nigrum+ Pistacia lentiscus+ Mentha Peprinta	Powder	Oral	Six months	10
	3	<i>Thymus vulgaris</i> + Honey	Powder	Oral	Two months	8
Psoriasis	1	Arctium lappa+ Fumaria officinalis+ Scrofularia nodosa	Powder	Oral	Three months	2
Eczema	1	Allium cepa + Thymus vulgaris+ Honey	Powder	Ointment	Three weeks	7
	2	Juniperus communis (1) + Honey	(1) Decoction	Oral	Four months	3
Rheumatism	1	Allium sativum+ Trigonella foenum graecum + Honey	Powder	Poultice	One week	5

4. CONCLUSION

Finally, from this ethnopharmacology evaluation, conducted in the four regions of Morocco; Fez-Boulmane (FB), Meknes-Tafilalt (MT), Tanger-Tetouan (TT) and Marrakech-Tensift-Al Haouz (MTH), we observed that plants occupy a Moroccan prominent place in the pharmacopoeia; since they are considered as the favorite remedy. Results highlight the richness and complexity of the Moroccan empirical knowledge of plant remedies. From this first evaluation of immunomodulatory plants, we have remarked that the largest proportion of medicinal species used (80%) belonged to three families: Asteraceae, Lamiaceae and Apiaceae. Most of these plants were used to treat, Asthma (40%), Rheumatism (32%), Eczema & Psoriasis (31%), and Cancer (28%). So the decoction and the infusion are two methods commonly used to prepare these plants.

In this study, we have remarked an important percentage use of some plants known by their toxicity and during their uses no precaution was taken by patients. In addition, we have noted many plants were cited for the first time to treat some diseases such as *Tetraena gaetula*, this data should encourage further research on these fields.

CONSENT

It is not applicable.

ETHICAL APPROVAL

It is not applicable.

COMPETING INTERESTS

Authors have declared that no competing interests exist.

REFERENCES

- 1. Adjanohoun EJ. La médecine traditionnelle au Benin: Recensement des savoir-faire traditionnels. Rev Med Pharm African. 2001;15(2001):103-111. French.
- João B Calixto. Twenty-five years of research on medicinal plants in Latin America: A personal view. Journal of Ethnopharmacology. 2005;10(1–2):131-134.
- 3. Belayachi L, Aceves-Luquero C, Merghoub N, Bakri Y, Fernández de Matos S, Amzazi

S, Vilalonga P. Screning of North African medicinal plant extracts for cytotoxic activity against tumor cell lines. European Journal of Medicinal Plants. 2013;3(3):310-32.

- OMS, UICN, WWF. Principes directeurs pour la conservation des plantes médicinales. Gland, Suisse. 1993;35.
- Jahandiez E, Maire R. Catalogue des plantes du Maroc. vol. 3. Editions Lechevalier, Alger; 1934.
- Maire R. Flore de l'Afrique du Nord, vol. 15. Editions Lechevalier, Paris; 1980.
- Negre R. Petite flore des régions arides du Maroc occidental, vol. 2. Editions CNRS, Paris; 1961.
- Ozenda P. Flore du Sahara (Deuxième édition revue et complétée). Editions CNRS, Paris; 1977.
- El Rhaffari L, Zaid A. Pratique de la phytothérapie dans le sud-est du Maroc (Tafilalet). Un savoir empirique pour une pharmacopée rénovée. Editions IRD, Paris; 2002.
- Eddouks M, Maghrani M, Lemhadri A, Ouahidi ML, Jouad H. Ethnopharmacological survey of medicinal plants used for the treatment of diabetes mellitus, hypertension and cardiac diseases in the south-east region of Morocco (Tafilalet). J Ethnophar. 2002;82(2-3):97-103.
- Edem DO. Hypoglycemic effects of ethanolic extracts of alligator pear seed (*Persea americana* Mill) in rats. European J Scientific Research. 2009;33(4):669-678.
- Sivaraj A, Devi K, palani S, Vinoth kumar P, Senthil kumar B, David E. Antihyperglycemic and anti-hyperlipidemic effect of combined plant extract of *Cassia auriculata* and *Aegle marmelos* in streptozotocin (STZ) induced diabetic albino rats. Inter J PharmTech Research. 2009;4(1):1010-1016.
- Koffi NG, Noël ZG, Théodore ED. Hypotensive effect of aqueous extract of *Bambusa Vulgaris* sheets on the arterial pressure of rabbits. American J Scientific Research. 2009;2(2):60-72.
- Branković S, Kitić D, Radenković M, Veljković S, Kostić M, Miladinović B, Pavlović D. Hypotensive and cardioinhibotory effects of the aqueous and ethanol extracts of celery (*Apuim graveolens*, Apiaceae). Acta Medica Medianae. 2010;49(1):13-16.

- Yu MS, Leung SKY, Lai SW, Che CM, Zee SY, So KF, Yuen WH, Chang RCC. Neuroprotective effects of anti aging oriental medicine *Lycium barbarum* against b-amyloid peptide neurotoxicity. Exp Gerontology. 2005;40(2005):716–727.
- Obulesu M, Rao DM. Effect of plant extracts on Alzheimer's disease: An insight into therapeutic avenues. J Neurosci Rural Pract. 2011;2(1):56-61.
- Bellakhdar J. La pharmacopée marocaine traditionnelle, Médecine arabe ancienne et saviors populaires. Editions Ibis Press, Paris; 1997.
- Merzouki A, Ed-derfoufi F, Molero Mesa J. Contribution to the knowledge of Rifian traditional medicine. II: Folk medicine in Ksar Lakbir district (NW Morocco). Fitoterapia. 2000;71(3):278-307.

- Bellakhdar J. Médecine traditionnelle et toxicologie ouest-sahariènnes. Contribution à l'étude de la pharmacopée Marocaine. Editions techniques nordafricaines, Rabat; 1978.
- Bellakhdar J, Claisse R, Fleurentin J, Younos C. Repertory of standard herbal drugs in the Moroccan pharmacopoeia. J Ethnophar. 1991;35(2):123–143.
- Ziyyat A, Legssyer A, Mekhfi H, Dassouli A, Serhrouchni M, Benjelloun W. Phytotherapy of hypertension and diabetes in oriental Morocco. J Ethnophar. 1997;58(1):45–54.
- EI-Hilaly J, Hmammouchi M, Lyoussi B. Ethnobotanical studies and economic evaluation of medicinal plant in Taounate province (Northern Morocco). J Ethnophar. 2003;86(2-3):149–158.

© 2016 EL Youbi et al.; This is an Open Access article distributed under the terms of the Creative Commons Attribution License (http://creativecommons.org/licenses/by/4.0), which permits unrestricted use, distribution, and reproduction in any medium, provided the original work is properly cited.

Peer-review history: The peer review history for this paper can be accessed here: http://sciencedomain.org/review-history/13539